

September 8, 2023

Nanci Caflisch Starkweather Properties 335 E Main Street Reedsburg, WI 53959

SUBJECT: Vapor Sampling Results - <u>Contaminant Detection Below DNR Screening Level</u> PROPERTY: Reedsburg Cleaners, 335 E. Main Street (PSI C); BRRTS # 02-57-001682

Dear Nanci Caflisch,

Included are the findings of a recent investigation on your property conducted by Bay West, LLC (Bay West) an environmental consultant hired by the Wisconsin Department of Natural Resources (WDNR).

Background:

As you are aware, this investigation was conducted because of the potential for contaminant vapors from the nearby Reedsburg Cleaners property identified above to migrate through soil, accumulate beneath the foundation of your property, and possibly enter your indoor air. The contaminant of concern at the Reedsburg Cleaners property is tetrachloroethylene (PCE) and trichloroethylene (TCE). The history of this site and the potential concerns to neighboring residents were described in detail in the original letter sent to your home.

Sampling:

On July 18, 2023, Bay West deployed passive air sampling devices at the main floor, sump, and outside of your building and installed one passive sampler below the concrete floor of your building for the collection of a soil vapor sample. On August 1, 2023, the sampling devices were retrieved then submitted to Beacon Environmental, where they underwent laboratory analysis for five contaminants, including PCE, TCE, cis-1,2-dichloroethene (DCE), trans-1,2-dichloroethene (DCE) and vinyl chloride (VC).

Your Test Results:

Attached are copies of the laboratory report for your passive vapor sub-slab and sump/indoor/outdoor air samples. The results of this first round of sampling shows that a small amount of PCE and TCE was detected in the samples taken from the sump, the indoor air, and beneath your concrete floor. Although PCE and TCE were detected in soil vapors at your property, the level at which it was detected is such that it does not pose a threat to you or your building occupants. This is called "a detection below screening level" and is explained in the enclosed fact sheet.

The sub-slab sample analysis detected PCE at 208 micrograms per cubic meter ($\mu g/m^3$) and TCE at 16.1 $\mu g/m^3$ beneath your concrete floor. The DNR screening level beneath the foundation for PCE is 5,800 $\mu g/m^3$ and TCE is 290 $\mu g/m^3$, respectively. Additionally, the sump sample was detected at 4.94 $\mu g/m^3$ and the indoor air sample was detected at 4.66 $\mu g/m^3$. The DNR screening level for indoor air vapor action level is for PCE is 180 $\mu g/m^3$.

While there were detections in the indoor air, there does not appear to be a risk from PCE or TCE vapor to your property or occupants. Additional sampling needs to be conducted in order to confirm these results. We will contact you to schedule another sampling visit in the near future.



We appreciate the opportunity to assist you with this vapor investigation effort. Please feel free to contact us if you have any questions about these results.

Sincerely,

Tarek Aboueid
Environmental Scientist
651.724.9757
taboueid@baywest.com

Jason Kunze

Senior Project Manager

651.291.3438

Jkunze@baywest.com

Copy: Rob Hoverman, PG, WDNR, 414.497.0896, Robert. Hoverman@wisconsin.gov

Jeff Ackerman, WDNR PM, 608.275.3323, jeff.ackerman@wisconsin.gov

Jeramiah Yee, Wisconsin Dept of Health Services, 608-266-1865, dhsdphoperations@dhs.wisconsin.gov

Attachments:

TABLE

Table – Tabulated vapor analytical results with the sample dates, sample type (sub-slab or indoor air), and location.

FIGURES

Figure 1 – Property Location Map

Figure 2 – Building Map showing sampling locations.

APPENDIX

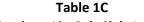
Appendix A – Access Agreement

Appendix B – Laboratory Analytical Results with Chain of Custody

Appendix C – Vapor Sampling Field Checklist and Photo Log

Appendix D – Understanding Chemical Vapor Testing Results (DNR PUB-RR-977)





Bay West

Indoor Air, Outdoor Air, Sub-Slab Analytical Results

157001460 – Reedsburg Cleaners 335 E. Main Street, Reedsburg, WI Property Sample Identifier (PSI) - C

	Location	VAL	VRSL		335 E N	Nain Street	
Sample ID Date Sampled		Commercial		08C_IA1_07_20230801	08C_OA_01_20230801	08C_SSV_03_20230801	08C_Sump_01_20230801
		Commercial	Commercial	7/18 to 8/1/2023	7/18 to 8/1/2023 7/18 to 8/1/2023 7/18 to 8/1/2023		7/18 to 8/1/2023
Volatile Organic Compounds (method EPA TO-17)							
cis-1,2-Dichloroethene	156-59-2	180	5800	< 0.940	< 0.941	< 0.946	< 0.939
tetrachloroethene (PCE)	127-18-4	180	5800	4.66	< 1.22	208	4.94
trans-1,2-Dichloroethene	156-60-5	180	5800	< 1.13	< 1.13	< 1.14	< 1.13
trichloroethene (TCE)	79-01-6	8.8	290	< 1.51	< 1.51	16.1	< 1.51
vinyl chloride	75-01-4	28	930	< 0.615	< 0.616	< 0.619	< 0.614

Notes:

All results are in micrograms per cubic meter (μg/m³)

USEPA VISL - United States Environmental Protection Agency Vapor Intrusion Screening Level

WIDNR - Wisconsin Department of Natural Resources

VAL – WIDNR Vapor Action Level, calculated using USEPA VISLs published May 2023

VRSL - WIDNR Vapor Risk Screening Level, calculated using USEPA VISLs published May 2023

- – No USEPA VISL established
- < Less than the laboratory Reporting Limit (RL)

Bold - Analyte detected

- * Tan Result exceeds the Small Commercial VAL
- * Light blue Result exceeds the Small Commercial VRSL
- * A detection is counted as an exceedance only if the exceeded action level applies to the sample. For example, if a subslab result exceeds a VAL, but not a VRSL, no exceedance shading is applied.



FIGURES

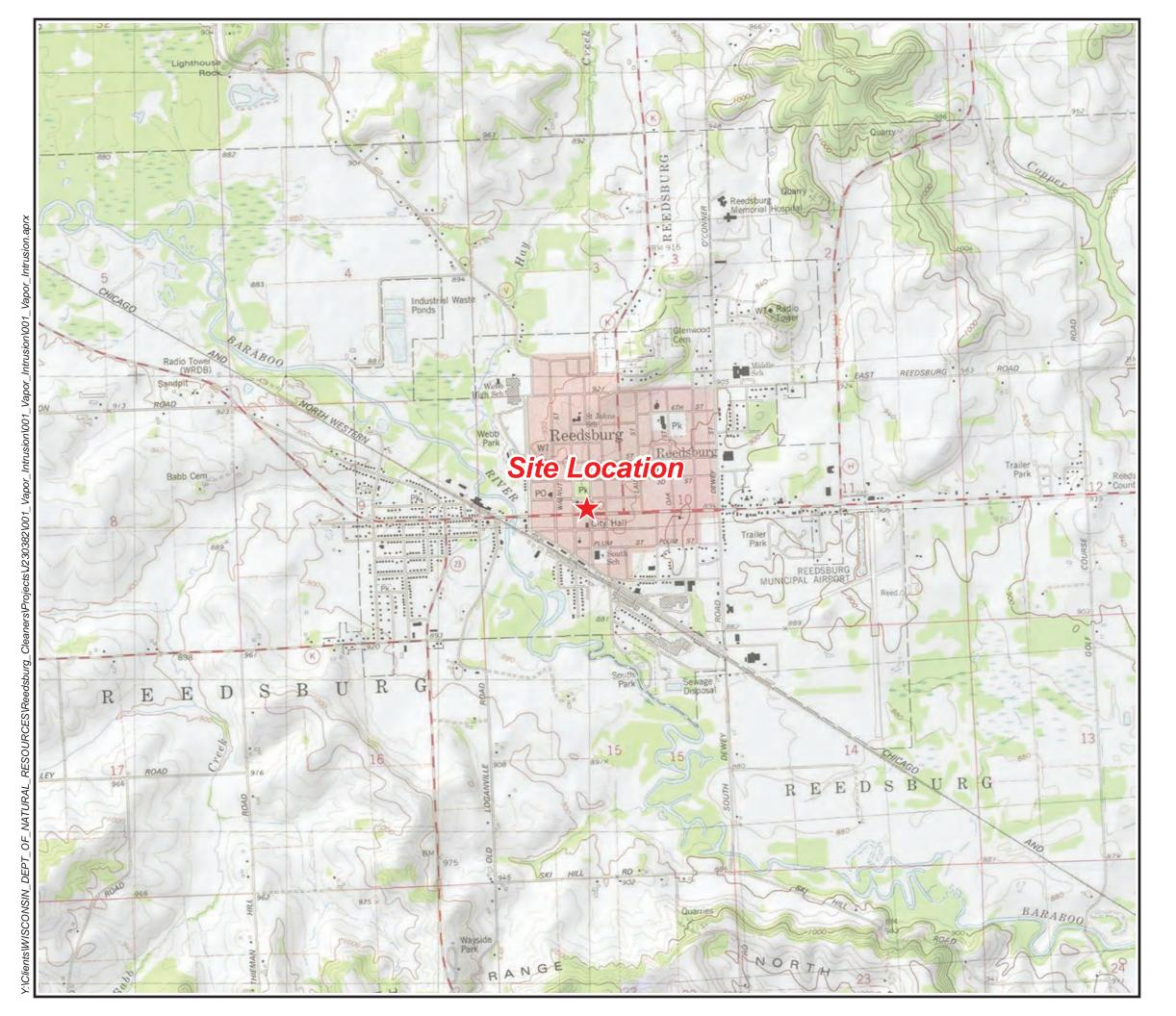


Figure 1

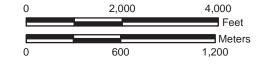
Site Location Map

Reedsburg Cleaners WDNR ERP Case #: 02-57-001682 WDNR PS Act. ID: VIZC_REEDSBURG

Reedsburg, WI 53959



Map Projection: NAD 1983 UTM Zone 15 N, Meters Basemap: ESRI USA Topo Maps WMS



1:24,000





Drawn By: N.J. Date Drawn/Revised:8/28/2023 Project No.J230382



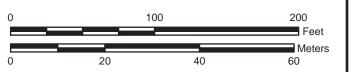
Figure 2 **Site Map**

Reedsburg Cleaners WDNR ERP Case #: 02-57-001682 WDNR PS Act. ID: VIZC_REEDSBURG

Reedsburg, WI 53959



Map Projection: NAD 1983 UTM Zone 15N, Meters Basemap: WI DNR Aerial Imagery WMS, 10/14/2022

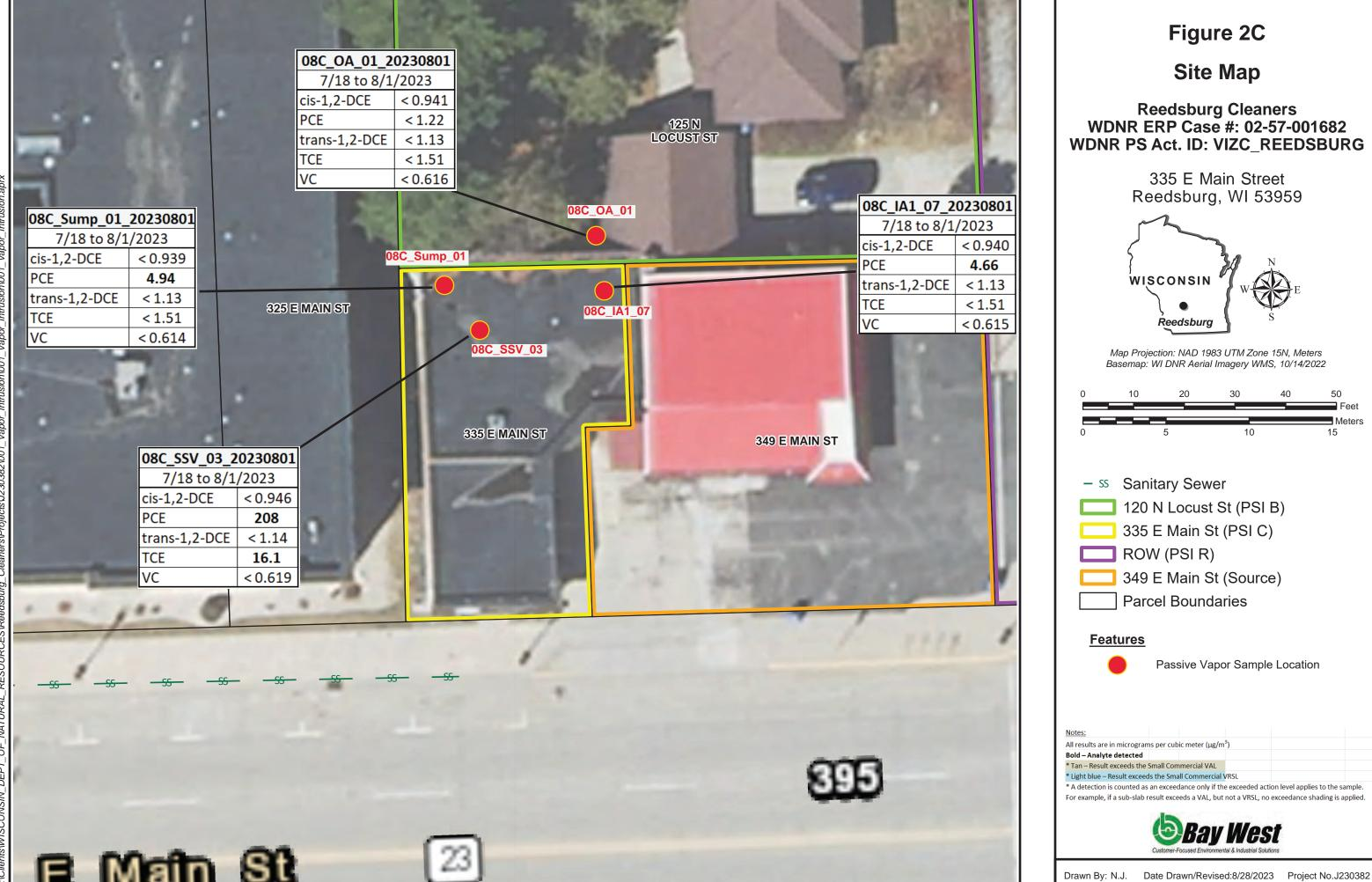


- Manhole
- Sanitary Sewers
- 120 N Locust St (PSI A)
- 125 N Locust St (PSI B)
- 335 E Main St (PSI C)
- ROW (PSIR)
- 349 E Main St (Source)
 - **Parcel Boundaries**

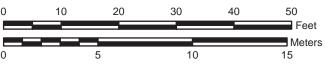


Drawn By: N.J.

Date Drawn/Revised:8/28/2023 Project No.J230382



WDNR ERP Case #: 02-57-001682



For example, if a sub-slab result exceeds a VAL, but not a VRSL, no exceedance shading is applied.



APPENDIX A

Wisconsin Department of Natural Resources ACCESS PERMISSION AGREEMENT

1. Nanci	Caslisch	hereby give permission to the Wisconsin Department of Natural Resources
reasonable ti	mes to the home/business locate	
(ADDRESS)	335 EMain St	Readstrong WI
and that is ov	wned by Starkweather (Print as Listed	on Title County GIS)
permission is migration fro Reedsburg C	for the following purposes: The trichloroethylene (TCE) and	NW 1/4 of Sec 10, T12N, R04E, Sauk County, Wisconsin. The access to DNR may perform an investigation of the home/business for vapor tetrachloroethylene (PCE) located in groundwater, associated with the 01682 located near your property. This permission allows the DNR or its
(1)	Install and maintain sub-sla	ab vapor probe(s) into the foundation of the home or business.
(2)		parate vapor samples from the sub-slab probe(s) at different times of the year.
(3)		on each level of the home or business and within the sealed sump headspace,
(4)	Collect water sample(s) from	m the comm if annihable
(5)	Abandon the vapor probe(s,) when no longer needed.
The property		sion is necessary to complete the work, DNR will inform you in writing. r interfere with the use of any sub-slab probe installed as permitted herein.
Nanci Signature of Propo	Callol erry Owne Representative	Signature Date
Mana Print Name Title	Caffisch, Owner Main St., Readsburg	<u>nancicaflisch</u> agnail wm
335 E Mailing Address o	Main St., Realsburg	Area Code and Telephone Number
TENANT(S) / LE	ESSEE(S) by UNIT NUMBER, ETC.	
RE/MA	Grand	
Name of Tenant's	/Lessec(s)	Mail or email correspondence
1.08 71	984100	regarding this site to:
Tenant(s) phone n	994100 number	Department of National Programs
janje Tenantis) email ad	Ogsardalliancewi.com	Department of Natural Resources ATTN: Rob Hoverman 1027 West St. Paul Avenue Milwaukee, WI 53233-2641

Robert.Hoverman@wisconsin.gov

Phone: 414.497.0896



APPENDIX B



Beacon Environmental

2203A Commerce Road, Suite 1 Forest Hill, MD 21050 USA 1.410.838.8780

CERTIFICATE OF ANALYSIS

Beacon Proposal No.: 230427H01 Laboratory Work Order: 0007118

Project Description:

0257001682 Reedsburg, WI

Prepared for:
Jason Kunze
Bay West LLC
5 Empire Drive

St. Paul, MN 55103

Ryan W. Schneider Senior Project Manager

August 14, 2023

All data meet requirements as specified in the Beacon Environmental Quality Assurance Project Plan and the results relate only to the samples reported. The work performed was in accordance with ISO/IEC 17025:2017. This report shall not be reproduced, except in full, without written approval of the laboratory. Release of the data contained in this data package has been authorized by the Laboratory Director or his signee, as verified by the following signatures:

Steven C. Thornley Laboratory Director

teven Thornley

Peter B. Kelly Quality Manager

Table of Contents

Cover Page	1
Sample Summary	3
Case Narrative	4
Analytical Results	5
Summary of Compound Detections	6
Data Summary Table-Mass	8
Data Summary Table-Concentration	9
Detailed Analytical Results	10
- Mass	11
0007118-01 - 08C_SSV_03_20230801	12
- Concentration	13
0007118-01 - 08C_SSV_03_20230801	14
QC Summaries	15
Additional QC Information	28
Sample Result Calculations	29
Equation	29
MRL Calculation Table	30
Certifications	31
Notes and Definitions	32
Sample Management Records	33
Chain of Custody	34



2203A Commerce Road, Suite 1 Forest Hill, MD 21050 USA 1.410.838.8780

 Bay West LLC
 Site Name: 0257001682
 Beacon Proposal: 230427H01

 5 Empire Drive
 Site Location: Reedsburg, WI
 Lab Work Order: 0007118

 St. Paul, MN 55103
 Project Manager: Jason Kunze
 Reported: 08/14/2023

Sample Summary

Lab Sample ID	Client Sample ID	Received	Analysis	Matrix
0007118-01	08C_SSV_03_20230801	08/03/2023	TO-17 (Passive)	Soil Gas
Sampler Type:	Beacon Passive Sampler			

Project Completeness

Samples Received: 1
Samples Analyzed: 1



2203A Commerce Road, Suite 1 Forest Hill, MD 21050 USA 1.410.838.8780

Bay West LLCSite Name:0257001682Beacon Proposal:230427H015 Empire DriveSite Location:Reedsburg, WILab Work Order:0007118St. Paul, MN 55103Project Manager:Jason KunzeReported:08/14/2023

Case Narrative

U.S. EPA Method TO-17

All samples were analyzed using thermal desorption-gas chromatography/mass spectrometry (TD-GC/MS) instrumentation following U.S. EPA Method TO-17, with laboratory results provided in nanograms (ng) and micrograms per cubic meter (μ g/m³). Laboratory QA/QC procedures included internal standards, surrogates, and blanks based on EPA Method TO-17. Analyses and reporting were under BEACON's Quality Assurance Project Plan.

Passive Soil-Gas Survey Notes

If sample locations are covered with or near the edge of an impervious surface (e.g., asphalt or concrete), the concentrations of compounds in soil gas are higher than if the surfacing was not present. Therefore, the sample location conditions should be considered when comparing results between locations.

Survey findings are exclusive to this project and when the spatial relationships are compared with results of other BEACON Surveys it is necessary to incorporate information from both investigations (e.g., depth to sources, soil types, porosity, soil moisture, presence of impervious surfacing, sample collection times).

Reporting Limits

The RLs represent a baseline above which results meet laboratory-determined limits of precision and accuracy. All reported results are within the calibration range. The project method quantitation limit (MQL) is the limit of quantitation (LOQ) as noted in the data tables. Beacon determined uptake rates for a suite of compounds with the Beacon sampler for sampling in air. Beacon calculated the uptake rates for the remaining compounds using Graham's Law of Diffusion. The reported data includes LOQ limits.

Discussion

Samples were received in proper condition and laboratory control parameters were met unless otherwise noted below. The work performed was in accordance with ISO/IEC 17025:2017.



2203A Commerce Road, Suite 1 Forest Hill, MD 21050 USA 1.410.838.8780

Bay West LLCSite Name: 0257001682Beacon Proposal: 230427H015 Empire DriveSite Location: Reedsburg, WILab Work Order: 0007118St. Paul, MN 55103Project Manager: Jason KunzeReported: 08/14/2023

Analytical Results



 Bay West LLC
 Site Name:
 0257001682
 Beacon Proposal:
 230427H01

 5 Empire Drive
 Site Location:
 Reedsburg, WI
 Lab Work Order:
 0007118

 St. Paul, MN 55103
 Project Manager:
 Jason Kunze
 Reported:
 08/14/2023

Summary of Compound Detections- Mass

Lab Sample ID: 0007118-01	-	08C_SSV_03_20230801 Soil Gas						
Analyte	CAS#	Result (ng) Q	RT	LOQ (ng)		File ID		
Trichloroethene	79-01-6	106	5.911	10.0	K	a23080719.D		
Tetrachloroethene	127-18-4	1,700	8.157	10.0	K	a23080719.D		

Ka23080719.D

Ka23080719.D



Trichloroethene

Tetrachloroethene

CERTIFICATE OF ANALYSIS

Bay West LLCSite Name:0257001682Beacon Proposal:230427H015 Empire DriveSite Location:Reedsburg, WILab Work Order:0007118St. Paul, MN 55103Project Manager:Jason KunzeReported:08/14/2023

Summary of Compound Detections- Concentration

Lab Sample ID: 0007118-01	08C_SSV_03_20230801 Soil Gas	Method:	TO-17 (Passive)		
Analyte	CAS# Result $(\mu g/m^3)$ Q	RT	$\begin{array}{c} \text{LOQ} \\ (\mu g/m^3) \end{array}$		File ID

16.1

208

5.911

8.157

1.52

1.22

79-01-6

127-18-4



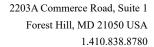
BEACON ENVIRONMENTAL

CERTIFICATE OF ANALYSIS

Bay West LLCSite Name:0257001682Beacon Proposal:230427H015 Empire DriveSite Location:Reedsburg, WILab Work Order:0007118St. Paul, MN 55103Project Manager:Jason KunzeReported:08/14/2023

Data Summary Table- Mass

Compound	Frequency	LOQ (ng)	Max Value (ng)
Trichloroethene	1	10	106
Tetrachloroethene	1	10	1,700





Bay West LLCSite Name:0257001682Beacon Proposal:230427H015 Empire DriveSite Location:Reedsburg, WILab Work Order:0007118St. Paul, MN 55103Project Manager:Jason KunzeReported:08/14/2023

Data Summary Table- Concentration

Compound	Frequency	LOQ (μg/m³)	Max Value (μg/m³)
Trichloroethene	1	1.52	16.1
Tetrachloroethene	1	1.22	208



2203A Commerce Road, Suite 1 Forest Hill, MD 21050 USA 1.410.838.8780

Bay West LLCSite Name:0257001682Beacon Proposal:230427H015 Empire DriveSite Location:Reedsburg, WILab Work Order:0007118St. Paul, MN 55103Project Manager:Jason KunzeReported:08/14/2023

Detailed Analytical Results



2203A Commerce Road, Suite 1 Forest Hill, MD 21050 USA 1.410.838.8780

Bay West LLCSite Name: 0257001682Beacon Proposal: 230427H015 Empire DriveSite Location: Reedsburg, WILab Work Order: 0007118St. Paul, MN 55103Project Manager: Jason KunzeReported: 08/14/2023

Detailed Analytical Results- Mass



Bay West LLCSite Name:0257001682Beacon Proposal:230427H015 Empire DriveSite Location:Reedsburg, WILab Work Order:0007118St. Paul, MN 55103Project Manager:Jason KunzeReported:08/14/2023

Lab Sample ID:	0007118-01	08C_SSV_03_20230801 Method:	TO-17 (Passive)
		Soil Gas	

		Resu	lt	LOQ		
Analyte	CAS#	(ng	g) Q	(ng)	Analyzed	File ID
Vinyl Chloride	75-01-4	<10.	.0	10.0	08/07/2023 23:06	Ka23080719.D
trans-1,2-Dichloroethene	156-60-5	<10.	.0	10.0	08/07/2023 23:06	Ka23080719.D
cis-1,2-Dichloroethene	156-59-2	<10.	.0	10.0	08/07/2023 23:06	Ka23080719.D
Trichloroethene	79-01-6	10	16	10.0	08/07/2023 23:06	Ka23080719.D
Tetrachloroethene	127-18-4	1,70	00	10.0	08/07/2023 23:06	Ka23080719.D
Analyte	CAS#	% Recovery	Recovery Limits	Q	Analyzed	File ID
Surrogate: 1,2-DCA-d4	17060-07-0	92.9%	70-130		08/07/2023 23:06	Ka23080719.D
Surrogate: Toluene-d8	2037-26-5	95.8%	70-130		08/07/2023 23:06	Ka23080719.D
Surrogate: Bromofluorobenzene	460-00-4	93.4%	70-130		08/07/2023 23:06	Ka23080719.D



2203A Commerce Road, Suite 1 Forest Hill, MD 21050 USA 1.410.838.8780

Bay West LLCSite Name: 0257001682Beacon Proposal: 230427H015 Empire DriveSite Location: Reedsburg, WILab Work Order: 0007118St. Paul, MN 55103Project Manager: Jason KunzeReported: 08/14/2023

Detailed Analytical Results- Concentration



Bay West LLCSite Name:0257001682Beacon Proposal:230427H015 Empire DriveSite Location:Reedsburg, WILab Work Order:0007118St. Paul, MN 55103Project Manager:Jason KunzeReported:08/14/2023

Lab Sample ID: 0007118-01 **08C_SSV_03_20230801** Method: TO-17 (Passive) Soil Gas

		Resu	lt .	LOO		
Analyte	CAS#		a ³) Q	$(\mu g/m^3)$	Analyzed	File ID
Vinyl Chloride	75-01-4	<0.6	19	0.619	08/07/2023 23:06	Ka23080719.D
trans-1,2-Dichloroethene	156-60-5	<1.	14	1.14	08/07/2023 23:06	Ka23080719.D
cis-1,2-Dichloroethene	156-59-2	< 0.94	16	0.946	08/07/2023 23:06	Ka23080719.D
Trichloroethene	79-01-6	16	.1	1.52	08/07/2023 23:06	Ka23080719.D
Tetrachloroethene	127-18-4	20	08	1.22	08/07/2023 23:06	Ka23080719.D
Analyte	CAS#	% Recovery	Recovery Limits	Q	Analyzed	File ID
Surrogate: 1,2-DCA-d4	17060-07-0	92.9%	70-130		08/07/2023 23:06	Ka23080719.D
Surrogate: Toluene-d8	2037-26-5	95.8%	70-130		08/07/2023 23:06	Ka23080719.D
Surrogate: Bromofluorobenzene	460-00-4	93.4%	70-130		08/07/2023 23:06	Ka23080719.D



2203A Commerce Road, Suite 1 Forest Hill, MD 21050 USA 1.410.838.8780

Bay West LLCSite Name: 0257001682Beacon Proposal: 230427H015 Empire DriveSite Location: Reedsburg, WILab Work Order: 0007118St. Paul, MN 55103Project Manager: Jason KunzeReported: 08/14/2023

QC Information/Summary



 Bay West LLC
 Site Name: 0257001682
 Beacon Proposal: 230427H01

 5 Empire Drive
 Site Location: Reedsburg, WI
 Lab Work Order: 0007118

 St. Paul, MN 55103
 Project Manager: Jason Kunze
 Reported: 08/14/2023

Organics in Air by EPA TO-17 Using Beacon Sampler (mass) - Quality Control Summary

Sequence: B23G105 - Instrument: K System - File ID: Ka23072721.D

B23G105-ICV1 (LCSD/Second Source Verification/CALV)

				Spike	Source		%REC		RPD	
Analyte	Result	LOQ	Units	Level	Result	%REC	Limits	RPD	Limit	Notes
Vinyl Chloride	51.5	10	ng	50.0		103	70-130			
trans-1,2-Dichloroethene	50.4	10	ng	50.0		101	70-130			
cis-1,2-Dichloroethene	49.4	10	ng	50.0		98.8	70-130			
Trichloroethene	49.4	10	ng	50.0		98.8	70-130			
Tetrachloroethene	48.2	10	ng	50.0		96.4	70-130			
Surrogate: 1,2-DCA-d4	49.2		ng	50.0		98.3	70-130			
Surrogate: Toluene-d8	50.4		ng	50.0		101	70-130			
Surrogate: Bromofluorobenzene	45.4		ng	50.0		90.8	70-130			



Bay West LLCSite Name: 0257001682Beacon Proposal: 230427H015 Empire DriveSite Location: Reedsburg, WILab Work Order: 0007118St. Paul, MN 55103Project Manager: Jason KunzeReported: 08/14/2023

Organics in Air by EPA TO-17 Using Beacon Sampler (mass) - Quality Control Summary

Sequence: B23G105 - Instrument: K System - File ID: Ka23072724.D

B23G105-ICB1 (Lab Blank/Initial Calibration Blank)

				Spike	Source		%REC		RPD	
Analyte	Result	LOQ	Units	Level	Result	%REC	Limits	RPD	Limit	Notes
Vinyl Chloride	<5	10	ng							U
trans-1,2-Dichloroethene	<5	10	ng							U
cis-1,2-Dichloroethene	<5	10	ng							U
Trichloroethene	<5	10	ng							U
Tetrachloroethene	<5	10	ng							U
Surrogate: 1,2-DCA-d4	100		ng	100		100	70-130			
Surrogate: Toluene-d8	103		ng	100		103	70-130			
Surrogate: Bromofluorobenzene	88.2		ng	100		88.2	70-130			



 Bay West LLC
 Site Name: 0257001682
 Beacon Proposal: 230427H01

 5 Empire Drive
 Site Location: Reedsburg, WI
 Lab Work Order: 0007118

 St. Paul, MN 55103
 Project Manager: Jason Kunze
 Reported: 08/14/2023

Organics in Air by EPA TO-17 Using Beacon Sampler (mass) - Quality Control Summary

Sequence: B23H016 - Batch: 23H0012 - Instrument: K System - File ID: Ka23080702.D

23H0012-BS1 (LCS, Calibration Source Verification)

Analyte	Result	LOQ	Units	Spike Level	Source Result	%REC	%REC Limits	RPD	RPD Limit	Notes
Vinyl Chloride	39.0	10	ng	50.0		77.9	70-130			
trans-1,2-Dichloroethene	46.8	10	ng	50.0		93.7	70-130			
cis-1,2-Dichloroethene	46.7	10	ng	50.0		93.5	70-130			
Trichloroethene	46.1	10	ng	50.0		92.2	70-130			
Tetrachloroethene	46.6	10	ng	50.0		93.3	70-130			
Surrogate: 1,2-DCA-d4	49.5		ng	50.0		98.9	70-130			
Surrogate: Toluene-d8	50.3		ng	50.0		101	70-130			
Surrogate: Bromofluorobenzene	44.9		ng	50.0		89.8	70-130			



 Bay West LLC
 Site Name: 0257001682
 Beacon Proposal: 230427H01

 5 Empire Drive
 Site Location: Reedsburg, WI
 Lab Work Order: 0007118

 St. Paul, MN 55103
 Project Manager: Jason Kunze
 Reported: 08/14/2023

Organics in Air by EPA TO-17 Using Beacon Sampler (mass) - Quality Control Summary

Sequence: B23H016 - Instrument: K System - File ID: Ka23080704.D

B23H016-ICV1 (LCSD/Second Source Verification/CALV)

				Spike	Source		%REC		RPD	
Analyte	Result	LOQ	Units	Level	Result	%REC	Limits	RPD	Limit	Notes
Vinyl Chloride	43.9	10	ng	50.0		87.8	70-130			
trans-1,2-Dichloroethene	49.8	10	ng	50.0		99.6	70-130			
cis-1,2-Dichloroethene	48.9	10	ng	50.0		97.9	70-130			
Trichloroethene	47.8	10	ng	50.0		95.5	70-130			
Tetrachloroethene	48.4	10	ng	50.0		96.9	70-130			
Surrogate: 1,2-DCA-d4	50.2		ng	50.0		100	70-130			
Surrogate: Toluene-d8	50.7		ng	50.0		101	70-130			
Surrogate: Bromofluorobenzene	43.8		ng	50.0		87.5	70-130			



Bay West LLCSite Name: 0257001682Beacon Proposal: 230427H015 Empire DriveSite Location: Reedsburg, WILab Work Order: 0007118St. Paul, MN 55103Project Manager: Jason KunzeReported: 08/14/2023

Organics in Air by EPA TO-17 Using Beacon Sampler - Quality Control Summary

Sequence: B23H016 - Batch: 23H0012 - Instrument: K System - File ID: Ka23080705.D

23H0012-BLK1 (Lab Blank)

Analyte	Result	LOQ	Units	Spike Level	Source Result	%REC	%REC Limits	RPD	RPD Limit	Notes
Vinyl Chloride	< 0.619	0.619	μg/m³							U
trans-1,2-Dichloroethene	<1.14	1.14	$\mu g/m^3$							U
cis-1,2-Dichloroethene	< 0.946	0.946	$\mu g/m^3$							U
Trichloroethene	<1.52	1.52	$\mu g/m^3$							U
Tetrachloroethene	<1.22	1.22	$\mu g/m^3$							U
Surrogate: 1,2-DCA-d4	101		ng	100		101	70-130			
Surrogate: Toluene-d8	106		ng	100		106	70-130			
Surrogate: Bromofluorobenzene	85.2		ng	100		85.2	70-130			



 Bay West LLC
 Site Name: 0257001682
 Beacon Proposal: 230427H01

 5 Empire Drive
 Site Location: Reedsburg, WI
 Lab Work Order: 0007118

 St. Paul, MN 55103
 Project Manager: Jason Kunze
 Reported: 08/14/2023

Organics in Air by EPA TO-17 Using Beacon Sampler (mass) - Quality Control Summary

Sequence: B23H016 - Batch: 23H0012 - Instrument: K System - File ID: Ka23080705.D

23H0012-BLK1 (Lab Blank)

Analyte	Result	LOO	Units	Spike Level	Source Result	%REC	%REC Limits	RPD	RPD Limit	Notes
Allalyte	Result	LOQ	Ullits	Level	Kesuit	70KEC	Lillits	KFD	Lillit	Notes
Vinyl Chloride	< 5.0	10	ng							U
trans-1,2-Dichloroethene	< 5.0	10	ng							U
cis-1,2-Dichloroethene	< 5.0	10	ng							U
Trichloroethene	< 5.0	10	ng							U
Tetrachloroethene	< 5.0	10	ng							U
Surrogate: 1,2-DCA-d4	101		ng	100		101	70-130			
Surrogate: Toluene-d8	106		ng	100		106	70-130			
Surrogate: Bromofluorobenzene	85.2		ng	100		85.2	70-130			



Bay West LLCSite Name: 0257001682Beacon Proposal: 230427H015 Empire DriveSite Location: Reedsburg, WILab Work Order: 0007118St. Paul, MN 55103Project Manager: Jason KunzeReported: 08/14/2023

Organics in Air by EPA TO-17 Using Beacon Sampler (mass) - Quality Control Summary

Sequence: B23H016 - Instrument: K System - File ID: Ka23080714.D

B23H016-CCV1 (LCS, Closing Calibration Verification)

Analyte	Result	LOQ	Units	Spike Level	Source Result	%REC	%REC Limits	RPD	RPD Limit	Notes
Vinyl Chloride	36.3	10	ng	50.0		72.6	70-130			
trans-1,2-Dichloroethene	49.6	10	ng	50.0		99.1	70-130			
cis-1,2-Dichloroethene	47.9	10	ng	50.0		95.8	70-130			
Trichloroethene	46.7	10	ng	50.0		93.3	70-130			
Tetrachloroethene	45.1	10	ng	50.0		90.2	70-130			
Surrogate: 1,2-DCA-d4	51.2		ng	50.0		102	70-130			
Surrogate: Toluene-d8	50.5		ng	50.0		101	70-130			
Surrogate: Bromofluorobenzene	44.9		ng	50.0		89.7	70-130			



 Bay West LLC
 Site Name: 0257001682
 Beacon Proposal: 230427H01

 5 Empire Drive
 Site Location: Reedsburg, WI
 Lab Work Order: 0007118

 St. Paul, MN 55103
 Project Manager: Jason Kunze
 Reported: 08/14/2023

Organics in Air by EPA TO-17 Using Beacon Sampler - Quality Control Summary

Sequence: B23H016 - Instrument: K System - File ID: Ka23080715.D

B23H016-CCB1 (Lab Blank)

				Spike	Source		%REC		RPD	
Analyte	Result	LOQ	Units	Level	Result	%REC	Limits	RPD	Limit	Notes
Vinyl Chloride	<5	10	ng							U
trans-1,2-Dichloroethene	<5	10	ng							U
cis-1,2-Dichloroethene	<5	10	ng							U
Trichloroethene	<5	10	ng							U
Tetrachloroethene	<5	10	ng							U
Surrogate: 1,2-DCA-d4	104		ng	100		104	70-130			
Surrogate: Toluene-d8	104		ng	100		104	70-130			
Surrogate: Bromofluorobenzene	86.3		ng	100		86.3	70-130			



Bay West LLCSite Name: 0257001682Beacon Proposal: 230427H015 Empire DriveSite Location: Reedsburg, WILab Work Order: 0007118St. Paul, MN 55103Project Manager: Jason KunzeReported: 08/14/2023

Organics in Air by EPA TO-17 Using Beacon Sampler (mass) - Quality Control Summary

Sequence: B23H016 - Instrument: K System - File ID: Ka23080715.D

B23H016-CCB1 (Lab Blank)

Analyte	Result	LOQ	Units	Spike Level	Source Result	%REC	%REC Limits	RPD	RPD Limit	Notes
Vinyl Chloride	<5	10	ng							U
trans-1,2-Dichloroethene	<5	10	ng							U
cis-1,2-Dichloroethene	<5	10	ng							U
Trichloroethene	<5	10	ng							U
Tetrachloroethene	<5	10	ng							U
Surrogate: 1,2-DCA-d4	104		ng	100		104	70-130			
Surrogate: Toluene-d8	104		ng	100		104	70-130			
Surrogate: Bromofluorobenzene	86.3		ng	100		86.3	70-130			



 Bay West LLC
 Site Name: 0257001682
 Beacon Proposal: 230427H01

 5 Empire Drive
 Site Location: Reedsburg, WI
 Lab Work Order: 0007118

 St. Paul, MN 55103
 Project Manager: Jason Kunze
 Reported: 08/14/2023

Organics in Air by EPA TO-17 Using Beacon Sampler (mass) - Quality Control Summary

Sequence: B23H016 - Instrument: K System - File ID: Ka23080723.D

B23H016-CCV2 (Continuing Calibration Verification)

Analyte	Result	LOQ	Units	Spike Level	Source Result	%REC	%REC Limits	RPD	RPD Limit	Notes
Vinyl Chloride	35.0	10	ng	50.0		70.0	70-130			
trans-1,2-Dichloroethene	48.5	10	ng	50.0		96.9	70-130			
cis-1,2-Dichloroethene	48.6	10	ng	50.0		97.2	70-130			
Trichloroethene	46.9	10	ng	50.0		93.7	70-130			
Tetrachloroethene	47.2	10	ng	50.0		94.4	70-130			
Surrogate: 1,2-DCA-d4	53.2		ng	50.0		106	70-130			
Surrogate: Toluene-d8	50.9		ng	50.0		102	70-130			
Surrogate: Bromofluorobenzene	45.1		ng	50.0		90.1	70-130			



Bay West LLCSite Name: 0257001682Beacon Proposal: 230427H015 Empire DriveSite Location: Reedsburg, WILab Work Order: 0007118St. Paul, MN 55103Project Manager: Jason KunzeReported: 08/14/2023

Organics in Air by EPA TO-17 Using Beacon Sampler - Quality Control Summary

Sequence: B23H016 - Instrument: K System - File ID: Ka23080724.D

B23H016-CCB2 (Lab Blank)

				Spike	Source		%REC		RPD	
Analyte	Result	LOQ	Units	Level	Result	%REC	Limits	RPD	Limit	Notes
Vinyl Chloride	<5	10	ng							U
trans-1,2-Dichloroethene	<5	10	ng							U
cis-1,2-Dichloroethene	<5	10	ng							U
Trichloroethene	<5	10	ng							U
Tetrachloroethene	<5	10	ng							U
Surrogate: 1,2-DCA-d4	107		ng	100		107	70-130			
Surrogate: Toluene-d8	103		ng	100		103	70-130			
Surrogate: Bromofluorobenzene	88.2		ng	100		88.2	70-130			





 Bay West LLC
 Site Name: 0257001682
 Beacon Proposal: 230427H01

 5 Empire Drive
 Site Location: Reedsburg, WI
 Lab Work Order: 0007118

 St. Paul, MN 55103
 Project Manager: Jason Kunze
 Reported: 08/14/2023

TO-17 (Passive) - LCS/LCSD RPD Quality Control Summary

 LCS:
 23H0012-BS1
 File ID: Ka23080702.D
 Analyzed:
 8/7/23
 12:49

 LCSD:
 B23H016-ICV1
 File ID: Ka23080704.D
 Analyzed:
 8/7/23
 11:59

		LCS Result	%REC		Spike Level	LCSD Result	%REC	%REC	RPD	RPD	
Analyte	CAS#	(ng)		Q	(ng)	(ng)		Limits		Limit	Q
Vinyl Chloride	75-01-4	38.97	77.94		50	43.92	87.80	70-130	11.94	30	
trans-1,2-Dichloroethene	156-60-5	46.84	93.68		50	49.8	99.60	70-130	6.13	30	
cis-1,2-Dichloroethene	156-59-2	46.73	93.46		50	48.93	97.90	70-130	4.60	30	
Trichloroethene	79-01-6	46.11	92.22		50	47.76	95.50	70-130	3.52	30	
Tetrachloroethene	127-18-4	46.63	93.26		50	48.44	96.90	70-130	3.81	30	



2203A Commerce Road, Suite 1 Forest Hill, MD 21050 USA 1.410.838.8780

Bay West LLCSite Name:0257001682Beacon Proposal:230427H015 Empire DriveSite Location:Reedsburg, WILab Work Order:0007118St. Paul, MN 55103Project Manager:Jason KunzeReported:08/14/2023

Additional QC Information

2203A Commerce Road, Suite 1 Forest Hill, MD 21050 USA 1.410.838.8780

Bay West LLCSite Name:0257001682Beacon Proposal:230427H015 Empire DriveSite Location:Reedsburg, WILab Work Order:0007118St. Paul, MN 55103Project Manager:Jason KunzeReported:08/14/2023

Sample Result Calculation Summary (Concentration)

TO-17 (Passive)

	t	DF	Uc	M	C	
Analyte	Sampling Time minutes	Dilution Factor	Uptake Rate	Initial Result ng	Calculated Result µg/m³	File ID

ab I	DID: 0007118-01 Sample Name: 08C_SSV_03_20230801									
	Vinyl Chloride	19,937	1.00	0.810	U	U	Ka23080719.D			
	trans-1,2-Dichloroethene	19,937	1.00	0.440	U	U	Ka23080719.D			
	cis-1,2-Dichloroethene	19,937	1.00	0.530	U	U	Ka23080719.D			
	Trichloroethene	19,937	1.00	0.330	106.03	16.1	Ka23080719.D			
	Tetrachloroethene	19,937	1.00	0.410	1703.99	208	Ka23080719.D			

Calculations:

$$C = \frac{1000 \times M \times DF}{Uc \times t}$$

$$Uc = U * ((\frac{Ts + 273.15}{Tu + 273.15})^{1/2})$$

where: C = concentration $(\mu g/m^3)$

M = mass (ng) DF = dilution factor

Uc = uptake rate (ml/min), corrected

 $\begin{array}{lll} t & = & \text{sampling time (minutes)} \\ U & = & \text{compound specific uptake rate} \\ Tu & = & \text{uptake rate study temperature} \end{array}$

Ts = sample average temperature

Note: Tu is 16.65°C

Reference: Federal Register/Vol. 79, No. 125/June 30, 2014



Bay West LLCSite Name:0257001682Beacon Proposal:230427H015 Empire DriveSite Location:Reedsburg, WILab Work Order:0007118St. Paul, MN 55103Project Manager:Jason KunzeReported:08/14/2023

Method Detection and Reporting Limit Calculations (Concentration)

TO-17 (Passive)

	t	DF	Uc	M	C
	Sampling Time	Dilution	Uptake	Initial LOQ	Calculated LOQ
Analyte	minutes	Factor	Rate	ng	$\mu g/m^3$

Lab ID: 0007118-01 **Sample Name:** 08C_SSV_03_20230801

Vinyl Chloride	19,937	1.00	0.810	10.0	0.619
trans-1,2-Dichloroethene	19,937	1.00	0.440	10.0	1.14
cis-1,2-Dichloroethene	19,937	1.00	0.530	10.0	0.946
Trichloroethene	19,937	1.00	0.330	10.0	1.52
Tetrachloroethene	19,937	1.00	0.410	10.0	1.22



 Bay West LLC
 Site Name: 0257001682
 Beacon Proposal: 230427H01

 5 Empire Drive
 Site Location: Reedsburg, WI
 Lab Work Order: 0007118

 St. Paul, MN 55103
 Project Manager: Jason Kunze
 Reported: 08/14/2023

Laboratory Certification List

Certification ID	Certification No.	Description	Expires	Project Required
Alaska CS-LAP	19-002	Alaska Department of Environmental Conservation	12/30/2024	
DoD-ELAP	72690/L22-563	United States Department of Defense Environmental Laboratory Accreditation	11/30/2024	
ISO/IEC 17025:2017	72690/L22-563	General Requirements for the Competence of Testing and Calibration Laboratories	11/30/2024	
NEFAP	72690/L22-564	TNI National Environmental Field Activities Program (NEFAP)	11/30/2024	
NY-NELAC	12097	New York Department of Health	04/01/2024	
Utah-NELAC	MD010912022-12	Utah Department of Health	12/31/2023	



2203A Commerce Road, Suite 1 Forest Hill, MD 21050 USA 1.410.838.8780

Bay West LLCSite Name:0257001682Beacon Proposal:230427H015 Empire DriveSite Location:Reedsburg, WILab Work Order:0007118St. Paul, MN 55103Project Manager:Jason KunzeReported:08/14/2023

Qualifiers/Notes and Definitions

General Definitions:

DF Dilution Factor
DL Detection Limit
LOD Limit of Detection
LOQ Limit of Quantitation
NA Not Applicable
Q Qualifier

RPD Relative Percent Difference RT Retention Times in Minutes

RRT Evaluation of Relative Retention Times in RRT Units (qualified if outside ±0.06 control limits)

3σ Uncertainty

∉ Compound not on scope of accreditation

+ values are outside method/contract required QC limits

Compound not on scope of accreditation and analyzed with a one-point calibration





Bay West LLCSite Name: 0257001682Beacon Proposal: 230427H015 Empire DriveSite Location: Reedsburg, WILab Work Order: 0007118St. Paul, MN 55103Project Manager: Jason KunzeReported: 08/14/2023

Sample Management Records

2203A Commerce Rd, Suite 1 Forest Hill, MD 21050, USA Need help? Call 1-410-838-8780 or email help@beacon-usa.com

PASSIVE SOIL GAS SAMPLES

CHAIN-OF-CUSTODY

Project Information			Client Information								
Site Name:			Company Name:	Bay West Ll	_C		Project Manager: Ja	son Kunze (jkunze@baywest.com)			
Reedsburg Clear	ners (ERP 0	257001682)	Office Location: 5	Empire Driv	ve, St. Paul, MN 55	103	Client PO: J23038	82 / PO1309			
Site Location:		12 22 22		nders Santel			Turn around time (ch	eck one):			
335 E Main St (PSI C			Email: asantelman@baywest.com				Normal	Rush (specify) days			
Field Sample ID	Start Date	Start Time	Stop Date	Stop Time	Sampling Hole Depth		Type (Soil, Asphalt, acrete, Gravel)	Optional Information (Location Description Sample Condition, PID / FID Readings, etc)			
08C_SSV_03_20230801	7/18/23	1425	8/1/23	1042	5 inches	(Concrete	C_SSV_03			
								\ \tag{\tag{\tag{\tag{\tag{\tag{\tag{			
Special Instructions: Analyte	s: PCE	TCE, ci	s-1,2-D0	CE, tran	s-1,2-DCE, a	and v	inyl chlor	ride			
			6.02.2023	1	Received by (signature):			late / Time: 8/3/23 12 42			
Relinquished by (signature);		Date / Time:			Received by (signature):		1 0	date / Time:			
For Lab Use Only		Beacon Job No:	7118		Beacon Proposal: 230427H01		7H01	Analytical Method:			
		Shipment Condition	on:		Custody Seal Intact: Yes No n/a			Custody Seal No: 5504084			



Beacon Environmental

2203A Commerce Road, Suite 1 Forest Hill, MD 21050 USA 1.410.838.8780

CERTIFICATE OF ANALYSIS

Beacon Proposal No.: 230427H01 Laboratory Work Order: 0007119

Project Description:

0257001682 Reedsburg, WI

Prepared for:
Jason Kunze
Bay West LLC
5 Empire Drive

St. Paul, MN 55103

Ryan W. Schneider Senior Project Manager

August 14, 2023

All data meet requirements as specified in the Beacon Environmental Quality Assurance Project Plan and the results relate only to the samples reported. The work performed was in accordance with ISO/IEC 17025:2017. This report shall not be reproduced, except in full, without written approval of the laboratory. Release of the data contained in this data package has been authorized by the Laboratory Director or his signee, as verified by the following signatures:

Steven C. Thornley Laboratory Director

teven Thornley

Peter B. Kelly Quality Manager

Table of Contents

Cover Page	1
Sample Summary	3
Case Narrative	4
Analytical Results	5
Summary of Compound Detections	6
Data Summary Table	7
Detailed Analytical Results	8
0007119-01 - 08C_Sump_01_20230801	9
0007119-02 - 08C_IA1_07_20230801	10
0007119-03 - 08C_OA_01_20230801	11
QC Summaries	12
Additional QC Information	23
Sample Result Calculations	24
Equation	25
MRL Calculation Table	26
Certifications	27
Notes and Definitions	28
Sample Management Records	29
Chain of Custody	30





Bay West LLCSite Name:0257001682Beacon Proposal:230427H015 Empire DriveSite Location:Reedsburg, WILab Work Order:0007119St. Paul, MN 55103Project Manager:Jason KunzeReported:08/14/2023

Sample Summary

Lab Sample ID	Client Sample ID	Received	Analysis	Matrix
0007119-01 Sampler Type:	08C_Sump_01_20230801 Beacon Passive Sampler	08/03/2023	TO-17 (Passive)	Crawl Space Air
0007119-02 Sampler Type:	08C_IA1_07_20230801 Beacon Passive Sampler	08/03/2023	TO-17 (Passive)	Indoor Air
0007119-03 Sampler Type:	08C_OA_01_20230801 Beacon Passive Sampler	08/03/2023	TO-17 (Passive)	Ambient Air

Project Completeness

Samples Received: 3
Samples Analyzed: 3



2203A Commerce Road, Suite 1 Forest Hill, MD 21050 USA 1.410.838.8780

Bay West LLCSite Name: 0257001682Beacon Proposal: 230427H015 Empire DriveSite Location: Reedsburg, WILab Work Order: 0007119St. Paul, MN 55103Project Manager: Jason KunzeReported: 08/14/2023

Case Narrative

Beacon Environmental provided thermally conditioned Beacon Samplers for sampling, with analyses following U.S. EPA Method TO-17, with analytical results reported in μg/m3. Beacon calculated concentration results using the exposure period, target analyte mass, and the following procedures detailed in ISO 16017-2, *Indoor, ambient and workplace air-Sampling and analysis of volatile organic compounds by sorbent tube/thermal desorption/capillary gas chromatography-Part 2: Diffusive sampling*.

Beacon reports results and reporting limits to three significant digits.

Reporting Limits (RLs)

The RLs represent a baseline above which results meet laboratory-determined limits of precision and accuracy. Beacon performed dilution analysis when results exceeded the upper calibration limit, bringing all reported results within the calibration range. The project method quantitation limit (MQL) is the limit of quantitation (LOQ) as noted in the data tables. The reported data includes LOQ limits.

Calibration Verification

All continuing calibration verification (CCV) values are within $\pm 30\%$ of the true values as defined by the initial calibration and met the requirements specified in BEACON's Quality Manual.

Internal Standards and Surrogates

Internal standards and surrogates are spiked on all blanks (ICB, BLK), field samples and laboratory control samples (ICV/CALV, BS, ICV and CCV). Acceptance criteria for internal standards are 60 to 140 percent and surrogate recoveries are 70 to 130 percent; all internal standards and surrogates are within the acceptance criteria unless noted in the Case Narrative.

Blank Contamination

No targeted compounds above the project method quantitation limit (MQL) for each compound were observed in the Laboratory Method Blanks unless noted in the Case Narrative.

Laboratory Control Samples

Acceptance criteria for surrogate and analytes recoveries are 70 to 130 percent; all recoveries are within the acceptance criteria unless noted in the Case Narrative.

Discussion

Samples were received in proper condition and laboratory control parameters were met unless otherwise noted below. The work performed was in accordance with ISO/IEC 17025:2017.



2203A Commerce Road, Suite 1 Forest Hill, MD 21050 USA 1.410.838.8780

Bay West LLCSite Name: 0257001682Beacon Proposal: 230427H015 Empire DriveSite Location: Reedsburg, WILab Work Order: 0007119St. Paul, MN 55103Project Manager: Jason KunzeReported: 08/14/2023

Analytical Results



 Bay West LLC
 Site Name: 0257001682
 Beacon Proposal: 230427H01


 5 Empire Drive
 Site Location: Reedsburg, WI
 Lab Work Order: 0007119

 St. Paul, MN 55103
 Project Manager: Jason Kunze
 Reported: 08/14/2023

Summary of Compound Detections- Concentration

Lab Sample ID: 0007119-01	08C_Su	Method:	TO-17 (Passive)			
Analyte	CAS#	Result (μg/m³) Q	RT	LOQ (µg/m³)		File ID
Tetrachloroethene	127-18-4	4.94	8.157	1.21	Ka	a23080720.D

Lab Sample ID: 0007119-02	08C_	08C_IA1_07_20230801 Indoor Air					
Analyte	CAS#	Result (µg/m³)	Q	RT	LOQ (μg/m³)		File ID
Tetrachloroethene	127-18-4	4.66		8.157	1.21	K	a23080721.D





Bay West LLCSite Name:0257001682Beacon Proposal:230427H015 Empire DriveSite Location:Reedsburg, WILab Work Order:0007119St. Paul, MN 55103Project Manager:Jason KunzeReported:08/14/2023

Data Summary Table- Concentration

Compound	Frequency	LOQ (μg/m³)	Max Value (μg/m³)
Tetrachloroethene	2	1.21	4.94



2203A Commerce Road, Suite 1 Forest Hill, MD 21050 USA 1.410.838.8780

Bay West LLCSite Name: 0257001682Beacon Proposal: 230427H015 Empire DriveSite Location: Reedsburg, WILab Work Order: 0007119St. Paul, MN 55103Project Manager: Jason KunzeReported: 08/14/2023

Detailed Analytical Results



Bay West LLCSite Name: 0257001682Beacon Proposal: 230427H015 Empire DriveSite Location: Reedsburg, WILab Work Order: 0007119St. Paul, MN 55103Project Manager: Jason KunzeReported: 08/14/2023

 Lab Sample ID:
 0007119-01
 08C_Sump_01_20230801
 Method:
 TO-17 (Passive)

 Crawl Space Air

Analyte	CAS#	Resul (μg/m³		$\begin{array}{c} \textbf{LOQ} \\ (\mu g/m^3) \end{array}$	Analyzed	File ID
Vinyl Chloride	75-01-4	<0.61	4	0.614	08/07/2023 23:34	Ka23080720.D
trans-1,2-Dichloroethene	156-60-5	<1.1	3	1.13	08/07/2023 23:34	Ka23080720.D
cis-1,2-Dichloroethene	156-59-2	< 0.93	9	0.939	08/07/2023 23:34	Ka23080720.D
Trichloroethene	79-01-6	<1.5	1	1.51	08/07/2023 23:34	Ka23080720.D
Tetrachloroethene	127-18-4	4.9	4	1.21	08/07/2023 23:34	Ka23080720.D
Analyte	CAS#	% Recovery	Recovery Limits	Q	Analyzed	File ID
Surrogate: 1,2-DCA-d4	17060-07-0	98.5%	70-130		08/07/2023 23:34	Ka23080720.D
Surrogate: Toluene-d8	2037-26-5	98.1%	70-130		08/07/2023 23:34	Ka23080720.D
Surrogate: Bromofluorobenzene	460-00-4	94.1%	70-130		08/07/2023 23:34	Ka23080720.D



Bay West LLCSite Name:0257001682Beacon Proposal:230427H015 Empire DriveSite Location:Reedsburg, WILab Work Order:0007119St. Paul, MN 55103Project Manager:Jason KunzeReported:08/14/2023

 Lab Sample ID:
 0007119-02
 08C_IA1_07_20230801
 Method:
 TO-17 (Passive)

 Indoor Air

Analyte	CAS#	Resul (µg/m³		$\begin{array}{c} \textbf{LOQ} \\ (\mu g/m^3) \end{array}$	Analyzed	File ID
Vinyl Chloride	75-01-4	< 0.615	5	0.615	08/08/2023 00:03	Ka23080721.D
trans-1,2-Dichloroethene	156-60-5	<1.13	3	1.13	08/08/2023 00:03	Ka23080721.D
cis-1,2-Dichloroethene	156-59-2	< 0.940)	0.940	08/08/2023 00:03	Ka23080721.D
Trichloroethene	79-01-6	<1.5	l	1.51	08/08/2023 00:03	Ka23080721.D
Tetrachloroethene	127-18-4	4.60	5	1.21	08/08/2023 00:03	Ka23080721.D
Analyte	CAS#	% Recovery	Recovery Limits	Q	Analyzed	File ID
Surrogate: 1,2-DCA-d4	17060-07-0	104%	70-130		08/08/2023 00:03	Ka23080721.D
Surrogate: Toluene-d8	2037-26-5	94.7%	70-130		08/08/2023 00:03	Ka23080721.D
Surrogate: Bromofluorobenzene	460-00-4	92.4%	70-130		08/08/2023 00:03	Ka23080721.D



Bay West LLCSite Name: 0257001682Beacon Proposal: 230427H015 Empire DriveSite Location: Reedsburg, WILab Work Order: 0007119St. Paul, MN 55103Project Manager: Jason KunzeReported: 08/14/2023

 Lab Sample ID:
 0007119-03
 08C_OA_01_20230801
 Method:
 TO-17 (Passive)

 Ambient Air

Analyte	CAS#	Resul (µg/m³		$\begin{array}{c} \textbf{LOQ} \\ (\mu g/m^3) \end{array}$	Analyzed	File ID
Vinyl Chloride	75-01-4	< 0.610	5	0.616	08/08/2023 00:33	Ka23080722.D
trans-1,2-Dichloroethene	156-60-5	<1.13	3	1.13	08/08/2023 00:33	Ka23080722.D
cis-1,2-Dichloroethene	156-59-2	< 0.94	l	0.941	08/08/2023 00:33	Ka23080722.D
Trichloroethene	79-01-6	<1.5	l	1.51	08/08/2023 00:33	Ka23080722.D
Tetrachloroethene	127-18-4	<1.22	2	1.22	08/08/2023 00:33	Ka23080722.D
Analyte	CAS#	% Recovery	Recovery Limits	Q	Analyzed	File ID
Surrogate: 1,2-DCA-d4	17060-07-0	98.1%	70-130		08/08/2023 00:33	Ka23080722.D
Surrogate: Toluene-d8	2037-26-5	95.3%	70-130		08/08/2023 00:33	Ka23080722.D
Surrogate: Bromofluorobenzene	460-00-4	90.9%	70-130		08/08/2023 00:33	Ka23080722.D



2203A Commerce Road, Suite 1 Forest Hill, MD 21050 USA 1.410.838.8780

Bay West LLCSite Name: 0257001682Beacon Proposal: 230427H015 Empire DriveSite Location: Reedsburg, WILab Work Order: 0007119St. Paul, MN 55103Project Manager: Jason KunzeReported: 08/14/2023

QC Information/Summary



Bay West LLCSite Name: 0257001682Beacon Proposal: 230427H015 Empire DriveSite Location: Reedsburg, WILab Work Order: 0007119St. Paul, MN 55103Project Manager: Jason KunzeReported: 08/14/2023

Organics in Air by EPA TO-17 Using Beacon Sampler - Quality Control Summary

Sequence: B23G105 - Instrument: K System - File ID: Ka23072721.D

B23G105-ICV1 (LCSD/Second Source Verification/CALV)

				Spike	Source		%REC		RPD	
Analyte	Result	LOQ	Units	Level	Result	%REC	Limits	RPD	Limit	Notes
Vinyl Chloride	51.5	10	ng	50.0		103	70-130			
trans-1,2-Dichloroethene	50.4	10	ng	50.0		101	70-130			
cis-1,2-Dichloroethene	49.4	10	ng	50.0		98.8	70-130			
Trichloroethene	49.4	10	ng	50.0		98.8	70-130			
Tetrachloroethene	48.2	10	ng	50.0		96.4	70-130			
Surrogate: 1,2-DCA-d4	49.2		ng	50.0		98.3	70-130			
Surrogate: Toluene-d8	50.4		ng	50.0		101	70-130			
Surrogate: Bromofluorobenzene	45.4		ng	50.0		90.8	70-130			



Bay West LLCSite Name: 0257001682Beacon Proposal: 230427H015 Empire DriveSite Location: Reedsburg, WILab Work Order: 0007119St. Paul, MN 55103Project Manager: Jason KunzeReported: 08/14/2023

Organics in Air by EPA TO-17 Using Beacon Sampler - Quality Control Summary

Sequence: B23G105 - Instrument: K System - File ID: Ka23072724.D

B23G105-ICB1 (Lab Blank/Initial Calibration Blank)

Analyte	Result	LOQ	Units	Spike Level	Source Result	%REC	%REC Limits	RPD	RPD Limit	Notes
Vinyl Chloride	<5	10	ng							U
trans-1,2-Dichloroethene	<5	10	ng							U
cis-1,2-Dichloroethene	<5	10	ng							U
Trichloroethene	<5	10	ng							U
Tetrachloroethene	<5	10	ng							U
Surrogate: 1,2-DCA-d4	100		ng	100		100	70-130			
Surrogate: Toluene-d8	103		ng	100		103	70-130			
Surrogate: Bromofluorobenzene	88.2		ng	100		88.2	70-130			



Bay West LLCSite Name: 0257001682Beacon Proposal: 230427H015 Empire DriveSite Location: Reedsburg, WILab Work Order: 0007119St. Paul, MN 55103Project Manager: Jason KunzeReported: 08/14/2023

Organics in Air by EPA TO-17 Using Beacon Sampler - Quality Control Summary

Sequence: B23H016 - Batch: 23H0012 - Instrument: K System - File ID: Ka23080702.D

23H0012-BS1 (LCS, Calibration Source Verification)

Analyte	Result	LOQ	Units	Spike Level	Source Result	%REC	%REC Limits	RPD	RPD Limit	Notes
Vinyl Chloride	39.0	10	ng	50.0		77.9	70-130			
trans-1,2-Dichloroethene	46.8	10	ng	50.0		93.7	70-130			
cis-1,2-Dichloroethene	46.7	10	ng	50.0		93.5	70-130			
Trichloroethene	46.1	10	ng	50.0		92.2	70-130			
Tetrachloroethene	46.6	10	ng	50.0		93.3	70-130			
Surrogate: 1,2-DCA-d4	49.5		ng	50.0		98.9	70-130			
Surrogate: Toluene-d8	50.3		ng	50.0		101	70-130			
Surrogate: Bromofluorobenzene	44.9		ng	50.0		89.8	70-130			



Bay West LLCSite Name: 0257001682Beacon Proposal: 230427H015 Empire DriveSite Location: Reedsburg, WILab Work Order: 0007119St. Paul, MN 55103Project Manager: Jason KunzeReported: 08/14/2023

Organics in Air by EPA TO-17 Using Beacon Sampler - Quality Control Summary

Sequence: B23H016 - Instrument: K System - File ID: Ka23080704.D

B23H016-ICV1 (LCSD/Second Source Verification/CALV)

				Spike	Source		%REC		RPD	
Analyte	Result	LOQ	Units	Level	Result	%REC	Limits	RPD	Limit	Notes
Vinyl Chloride	43.9	10	ng	50.0		87.8	70-130			
trans-1,2-Dichloroethene	49.8	10	ng	50.0		99.6	70-130			
cis-1,2-Dichloroethene	48.9	10	ng	50.0		97.9	70-130			
Trichloroethene	47.8	10	ng	50.0		95.5	70-130			
Tetrachloroethene	48.4	10	ng	50.0		96.9	70-130			
Surrogate: 1,2-DCA-d4	50.2		ng	50.0		100	70-130			
Surrogate: Toluene-d8	50.7		ng	50.0		101	70-130			
Surrogate: Bromofluorobenzene	43.8		ng	50.0		87.5	70-130			



Bay West LLCSite Name: 0257001682Beacon Proposal: 230427H015 Empire DriveSite Location: Reedsburg, WILab Work Order: 0007119St. Paul, MN 55103Project Manager: Jason KunzeReported: 08/14/2023

Organics in Air by EPA TO-17 Using Beacon Sampler - Quality Control Summary

Sequence: B23H016 - Batch: 23H0012 - Instrument: K System - File ID: Ka23080705.D

23H0012-BLK1 (Lab Blank)

Analyte	Result	LOQ	Units	Spike Level	Source Result	%REC	%REC Limits	RPD	RPD Limit	Notes
Timity	resuit	LOQ	Omb	Devel	resur	701CEC	Limits	IU D	Emm	rtotes
Vinyl Chloride	< 0.614	0.614	$\mu g/m^3$							U
trans-1,2-Dichloroethene	<1.13	1.13	$\mu g/m^3$							U
cis-1,2-Dichloroethene	< 0.939	0.939	$\mu g/m^3$							U
Trichloroethene	<1.51	1.51	$\mu g/m^3$							U
Tetrachloroethene	<1.21	1.21	$\mu g/m^{\scriptscriptstyle 3}$							U
Surrogate: 1,2-DCA-d4	101		ng	100		101	70-130			
Surrogate: Toluene-d8	106		ng	100		106	70-130			
Surrogate: Bromofluorobenzene	85.2		ng	100		85.2	70-130			



Bay West LLCSite Name: 0257001682Beacon Proposal: 230427H015 Empire DriveSite Location: Reedsburg, WILab Work Order: 0007119St. Paul, MN 55103Project Manager: Jason KunzeReported: 08/14/2023

Organics in Air by EPA TO-17 Using Beacon Sampler - Quality Control Summary

Sequence: B23H016 - Instrument: K System - File ID: Ka23080714.D

B23H016-CCV1 (LCS, Closing Calibration Verification)

Analyte	Result	LOQ	Units	Spike Level	Source Result	%REC	%REC Limits	RPD	RPD Limit	Notes
Vinyl Chloride	36.3	10	ng	50.0		72.6	70-130			
trans-1,2-Dichloroethene	49.6	10	ng	50.0		99.1	70-130			
cis-1,2-Dichloroethene	47.9	10	ng	50.0		95.8	70-130			
Trichloroethene	46.7	10	ng	50.0		93.3	70-130			
Tetrachloroethene	45.1	10	ng	50.0		90.2	70-130			
Surrogate: 1,2-DCA-d4	51.2		ng	50.0		102	70-130			
Surrogate: Toluene-d8	50.5		ng	50.0		101	70-130			
Surrogate: Bromofluorobenzene	44.9		ng	50.0		89.7	70-130			



Bay West LLCSite Name: 0257001682Beacon Proposal: 230427H015 Empire DriveSite Location: Reedsburg, WILab Work Order: 0007119St. Paul, MN 55103Project Manager: Jason KunzeReported: 08/14/2023

Organics in Air by EPA TO-17 Using Beacon Sampler - Quality Control Summary

Sequence: B23H016 - Instrument: K System - File ID: Ka23080715.D

B23H016-CCB1 (Lab Blank)

				Spike	Source		%REC		RPD	
Analyte	Result	LOQ	Units	Level	Result	%REC	Limits	RPD	Limit	Notes
Vinyl Chloride	<5	10	ng							U
trans-1,2-Dichloroethene	<5	10	ng							U
cis-1,2-Dichloroethene	<5	10	ng							U
Trichloroethene	<5	10	ng							U
Tetrachloroethene	<5	10	ng							U
Surrogate: 1,2-DCA-d4	104		ng	100		104	70-130			
Surrogate: Toluene-d8	104		ng	100		104	70-130			
Surrogate: Bromofluorobenzene	86.3		ng	100		86.3	70-130			



Bay West LLCSite Name: 0257001682Beacon Proposal: 230427H015 Empire DriveSite Location: Reedsburg, WILab Work Order: 0007119St. Paul, MN 55103Project Manager: Jason KunzeReported: 08/14/2023

Organics in Air by EPA TO-17 Using Beacon Sampler - Quality Control Summary

Sequence: B23H016 - Instrument: K System - File ID: Ka23080723.D

B23H016-CCV2 (Continuing Calibration Verification)

				Spike	Source		%REC		RPD	
Analyte	Result	LOQ	Units	Level	Result	%REC	Limits	RPD	Limit	Notes
Vinyl Chloride	35.0	10	ng	50.0		70.0	70-130			
trans-1,2-Dichloroethene	48.5	10	ng	50.0		96.9	70-130			
cis-1,2-Dichloroethene	48.6	10	ng	50.0		97.2	70-130			
Trichloroethene	46.9	10	ng	50.0		93.7	70-130			
Tetrachloroethene	47.2	10	ng	50.0		94.4	70-130			
Surrogate: 1,2-DCA-d4	53.2		ng	50.0		106	70-130			
Surrogate: Toluene-d8	50.9		ng	50.0		102	70-130			
Surrogate: Bromofluorobenzene	45.1		ng	50.0		90.1	70-130			



Bay West LLCSite Name: 0257001682Beacon Proposal: 230427H015 Empire DriveSite Location: Reedsburg, WILab Work Order: 0007119St. Paul, MN 55103Project Manager: Jason KunzeReported: 08/14/2023

Organics in Air by EPA TO-17 Using Beacon Sampler - Quality Control Summary

Sequence: B23H016 - Instrument: K System - File ID: Ka23080724.D

B23H016-CCB2 (Lab Blank)

				Spike	Source		%REC		RPD	
Analyte	Result	LOQ	Units	Level	Result	%REC	Limits	RPD	Limit	Notes
Vinyl Chloride	<5	10	ng							U
trans-1,2-Dichloroethene	<5	10	ng							U
cis-1,2-Dichloroethene	<5	10	ng							U
Trichloroethene	<5	10	ng							U
Tetrachloroethene	<5	10	ng							U
Surrogate: 1,2-DCA-d4	107		ng	100		107	70-130			
Surrogate: Toluene-d8	103		ng	100		103	70-130			
Surrogate: Bromofluorobenzene	88.2		ng	100		88.2	70-130			





Bay West LLCSite Name: 0257001682Beacon Proposal: 230427H015 Empire DriveSite Location: Reedsburg, WILab Work Order: 0007119St. Paul, MN 55103Project Manager: Jason KunzeReported: 08/14/2023

TO-17 (Passive) - LCS/LCSD RPD Quality Control Summary

 LCS:
 23H0012-BS1
 File ID: Ka23080702.D
 Analyzed:
 8/7/23
 12:49

 LCSD:
 B23H016-ICV1
 File ID: Ka23080704.D
 Analyzed:
 8/7/23
 11:59

		LCS Result	%REC		Spike Level	LCSD Result	%REC	%REC	RPD	RPD	
Analyte	CAS#	(ng)		Q	(ng)	(ng)		Limits		Limit	Q
Vinyl Chloride	75-01-4	38.97	77.94		50	43.92	87.80	70-130	11.94	30	
trans-1,2-Dichloroethene	156-60-5	46.84	93.68		50	49.8	99.60	70-130	6.13	30	
cis-1,2-Dichloroethene	156-59-2	46.73	93.46		50	48.93	97.90	70-130	4.60	30	
Trichloroethene	79-01-6	46.11	92.22		50	47.76	95.50	70-130	3.52	30	
Tetrachloroethene	127-18-4	46.63	93.26		50	48.44	96.90	70-130	3.81	30	



2203A Commerce Road, Suite 1 Forest Hill, MD 21050 USA 1.410.838.8780

Bay West LLCSite Name: 0257001682Beacon Proposal: 230427H015 Empire DriveSite Location: Reedsburg, WILab Work Order: 0007119St. Paul, MN 55103Project Manager: Jason KunzeReported: 08/14/2023

Additional QC Information



Bay West LLCSite Name:0257001682Beacon Proposal:230427H015 Empire DriveSite Location:Reedsburg, WILab Work Order:0007119St. Paul, MN 55103Project Manager:Jason KunzeReported:08/14/2023

Sample Result Calculation Summary (Concentration)

TO-17 (Passive)

Analyte	t Sampling Time minutes	DF Dilution Factor	U c Uptake Rate	M Initial Result ng	C Calculated Result µg/m³	File ID
ab ID: 0007119-01 Sample	Name: 08C_Sump_01_202	30801			Х̄ Тетр (°C): 21.66
Vinyl Chloride	19,924	1.00	0.817	U	U	Ka23080720.D
trans-1,2-Dichloroethene	19,924	1.00	0.444	U	U	Ka23080720.D
cis-1,2-Dichloroethene	19,924	1.00	0.535	U	U	Ka23080720.D
Trichloroethene	19,924	1.00	0.333	U	U	Ka23080720.D
Tetrachloroethene	19.924	1.00	0.414	40.68	4.94	Ka23080720.D

Lab I	D: 0007119-02 Sample Name: 08	C_IA1_07_20230	0801			Х̄ Тетр ((°C): 21.66	
	Vinyl Chloride	19,910	1.00	0.817	U	U	Ka23080721.D	
	trans-1,2-Dichloroethene	19,910	1.00	0.444	U	U	Ka23080721.D	
	cis-1,2-Dichloroethene	19,910	1.00	0.535	U	U	Ka23080721.D	
	Trichloroethene	19,910	1.00	0.333	U	U	Ka23080721.D	
	Tetrachloroethene	19,910	1.00	0.414	38.40	4.66	Ka23080721.D	

Lab	ID: 0007119-03 Sample Name: 08	3C_OA_01_20230	801			Ā Тетр	(°C): 21.66	
	Vinyl Chloride	19,871	1.00	0.817	U	U	Ka23080722.D	
	trans-1,2-Dichloroethene	19,871	1.00	0.444	U	U	Ka23080722.D	
	cis-1,2-Dichloroethene	19,871	1.00	0.535	U	U	Ka23080722.D	
	Trichloroethene	19,871	1.00	0.333	U	U	Ka23080722.D	
	Tetrachloroethene	19,871	1.00	0.414	U	U	Ka23080722.D	

2203A Commerce Road, Suite 1 Forest Hill, MD 21050 USA 1.410.838.8780

Bay West LLCSite Name:0257001682Beacon Proposal:230427H015 Empire DriveSite Location:Reedsburg, WILab Work Order:0007119St. Paul, MN 55103Project Manager:Jason KunzeReported:08/14/2023

Calculations:

$$C = \frac{1000 \times M \times DF}{Uc \times t}$$

$$Uc = U * ((\frac{Ts + 273.15}{Tu + 273.15})^{1/2})$$

where: C = concentration $(\mu g/m^3)$

M = mass (ng)
DF = dilution factor

Uc = uptake rate (ml/min), corrected

t = sampling time (minutes)

U = compound specific uptake rate
Tu = uptake rate study temperature
Ts = sample average temperature

Note: Tu is 16.65°C

Reference: Federal Register/Vol. 79, No. 125/June 30, 2014



Bay West LLCSite Name:0257001682Beacon Proposal:230427H015 Empire DriveSite Location:Reedsburg, WILab Work Order:0007119St. Paul, MN 55103Project Manager:Jason KunzeReported:08/14/2023

Method Detection and Reporting Limit Calculations (Concentration) TO-17 (Passive)

	Analyte	t Sampling Time minutes	DF Dilution Factor	Uc Uptake Rate	M Initial LOQ ng	C Calculated LOQ μg/m³	
Lab ID: 00071	19-01 Sample Name: 08C_S	Sump_01_202308	01			X Temp (°C): 21.66	
	Vinyl Chloride	19,924	1.00	0.817	10.0	0.614	
	trans-1,2-Dichloroethene	19,924	1.00	0.444	10.0	1.13	
	cis-1,2-Dichloroethene	19,924	1.00	0.535	10.0	0.939	
	Trichloroethene	19,924	1.00	0.333	10.0	1.51	
	Tetrachloroethene	19,924	1.00	0.414	10.0	1.21	

Lab ID: 0007119-02 Sample Name: 08C_I	A1_07_20230801	[х Тетр (°С): 21.66	
Vinyl Chloride	19,910	1.00	0.817	10.0	0.615	
trans-1,2-Dichloroethene	19,910	1.00	0.444	10.0	1.13	
cis-1,2-Dichloroethene	19,910	1.00	0.535	10.0	0.940	
Trichloroethene	19,910	1.00	0.333	10.0	1.51	
Tetrachloroethene	19,910	1.00	0.414	10.0	1.21	

Lab ID: 0007119-03	Sample Name: 08C_0	DA_01_20230801				х Тетр (°С): 21.66	
Viny	l Chloride	19,871	1.00	0.817	10.0	0.616	
trans	-1,2-Dichloroethene	19,871	1.00	0.444	10.0	1.13	
cis-1	,2-Dichloroethene	19,871	1.00	0.535	10.0	0.941	
Trich	nloroethene	19,871	1.00	0.333	10.0	1.51	
Tetra	chloroethene	19 871	1.00	0.414	10.0	1 22	



Bay West LLCSite Name: 0257001682Beacon Proposal: 230427H015 Empire DriveSite Location: Reedsburg, WILab Work Order: 0007119St. Paul, MN 55103Project Manager: Jason KunzeReported: 08/14/2023

Laboratory Certification List

Certification ID	Certification No.	Description	Expires	Project Required
Alaska CS-LAP	19-002	Alaska Department of Environmental Conservation	12/30/2024	
DoD-ELAP	72690/L22-563	United States Department of Defense Environmental Laboratory Accreditation	11/30/2024	
ISO/IEC 17025:2017	72690/L22-563	General Requirements for the Competence of Testing and Calibration Laboratories	11/30/2024	
NEFAP	72690/L22-564	TNI National Environmental Field Activities Program (NEFAP)	11/30/2024	
NY-NELAC	12097	New York Department of Health	04/01/2024	_
Utah-NELAC	MD010912022-12	Utah Department of Health	12/31/2023	



CERTIFICATE OF ANALYSIS

2203A Commerce Road, Suite 1 Forest Hill, MD 21050 USA 1.410.838.8780

Bay West LLCSite Name:0257001682Beacon Proposal:230427H015 Empire DriveSite Location:Reedsburg, WILab Work Order:0007119St. Paul, MN 55103Project Manager:Jason KunzeReported:08/14/2023

Qualifiers/Notes and Definitions

General Definitions:

DF Dilution Factor
DL Detection Limit
LOD Limit of Detection
LOQ Limit of Quantitation
NA Not Applicable
Q Qualifier

RPD Relative Percent Difference RT Retention Times in Minutes

RRT Evaluation of Relative Retention Times in RRT Units (qualified if outside ±0.06 control limits)

3σ Uncertainty

+ values are outside method/contract required QC limits

Compound not on scope of accreditation and analyzed with a one-point calibration



B BEACON ENVIRONMENTAL

CERTIFICATE OF ANALYSIS

Bay West LLCSite Name: 0257001682Beacon Proposal: 230427H015 Empire DriveSite Location: Reedsburg, WILab Work Order: 0007119St. Paul, MN 55103Project Manager: Jason KunzeReported: 08/14/2023

Sample Management Records



2203A Commerce Rd, Suite 1 Forest Hill, MD 21050, USA 1-410-838-8780 800-878-5510 Toll Free

PASSIVE AIR SAMPLING - BEACON SAMPLER

CHAIN-OF-CUSTODY

CI	ient Information	Project Manage	Project Manager: Jason Kunze (jkunze@baywest.com)				Client PO: J230382 / PO1309			3	0	
Company: Bay West LLC		Project Name:	Project Name: Reedsburg Cleaners (ERP 0257001682)				Turn around time (check one):					
Address:	5 Empire Dr.	Location:	Location: 335 E Main St (PSIC)			Normal Rush (specify) days			Ē	× ×	RA	SE
City / State / Zip: St. Paul, MN, 55103		Submitted by:	Submitted by: Anders Santelman				Analysis:			BIE	¥	¥
Phone:	651-724-9757	Email:	Email: asantelman@baywest.com		Method TO-17 Method 8260C			INDOOR AIR	AMBIENT AIR	CRAWL SPACE	SEWER GAS	
	Location ID	Start Date	Start Time	Stop Date	Stop Time	Aver Temp (C)		Notes	ĀR	A.R	CE	SAS
08C_Sump_01_20230801		7/18/2023	1433	8/1/2023	1037	21.66	0	Sump_01			Х	
08C_IA1_07_20230801		7/18/2023	1442	8/1/2023	1032	21.66		C_IA1_07	Х			
08C_OA_01_20230801		7/18/2023	1510	8/1/2023	1021	21.66	d	C_OA_01		X		
Special Notes / Instruc	tions:		Analytes: Po	CE, TCE, cis	1,2-DCE, trans	s-1,2-DCE, ar	nd vinyl chloride					
Relinquished by (signature): Date		Date / Time: (40)	Time: 04.02.2027/1000			Received by (signature): Minds Wild			Date / Time: 8(3/23 12:42			
Relinquished by (signature); Date /		Date / Time:	/Time:			Received by (signature):			Date / Time;			
For Lab Use Only Beaco		Beacon Job No: 711	con Job No: 7119			Beacon Proposal: 230427H01-8-230427H02-						
Courier Name: CedEX Shipm		Shipment Condition:				Custody Seal Intact: Yes No n/a			Custody Seal No: 55 Ø 4 Ø 8 4			



APPENDIX C



PASSIVE VAPOR SAMPLING INFORMATION

Project Information

Project Name: Reedsburg Cleaners

Bay West Job #: J230382

Bay West Sampler Name(s) Anders Santelman

Weather Conditions 80 and sunny

Project Information

Property Address: 335 E Main St

Property Owner Name: Nanci

Property Type: Commercial

Sub-Slab Installation information

Concrete Slab Thickness: <u>5 inches</u> Type of Sub-slab installed: <u>Poured</u> Time of Sub-Slab Installation: <u>1400</u>

Time for Sub-Slab Vapor Equilibration: <u>1400 to 1420</u> Water based or leak test performed and passed? **Y** or N

General Indoor Air PID (ppm) Reading: 0.0

#1

Sample ID: <u>08C SSV 03 20230801</u>

Passive Sampler Type: Passive Sub-Slab Vapor

Sampler

Sample Location: Sub-Slab (First Floor)

Duration of Test: 2 weeks

Analysis: PCE, TCE, cis-1,2-DCE, trans-1,2-DCE,

<u>and vinyl chloride</u> Laboratory: <u>Beacon</u>

Start (or Grab) Sample

Date: <u>7/18/2023</u> Time: 1425

Static Pressure: -1.0 Pa

PID (ppm): 6.6

End (or Grab) Sample

Date: <u>8/01/2023</u>

Time: <u>1042</u> Static Pressure: <u>-0.4 Pa</u>

PID (ppm): 5.4

Photo 3:

Photo 1: Sub-slab finished

Photo 4:

Photo 2: Sub-slab as left





Sample ID: <u>08C Sump 01 20230801</u> Passive Sampler Type: Passive Sump Air

Sampler

Sample Location: Sump on First floor

Duration of Test: 2 weeks

Analysis: PCE, TCE, cis-1,2-DCE, trans-1,2-DCE,

and vinyl chloride Laboratory: Beacon

Start (or Grab) Sample

Date: 7/18/2023 Time: 1433

Static Pressure: NA PID (ppm): 0.0

End (or Grab) Sample

Date: 8/01/2023 Time: 1037

Static Pressure: NA PID (ppm): ____0.0



Photo 1: Airtight sealed sump



Photo 2: Purging Sump



Photo 3: Sample attached to cap



Photo 4: Airtight sump with sampler

#3

Sample ID: 08C IA1 07 20230801

Passive Sampler Type: Passive Indoor Air

Sampler

Sample Location: First Floor Duration of Test: 2 weeks

Analysis: PCE, TCE, cis-1,2-DCE, trans-1,2-DCE,

and vinyl chloride Laboratory: Beacon

Start (or Grab) Sample

Date: <u>7/18/2023</u>

Time: 1442

Static Pressure: NA PID (ppm): 0.0

End (or Grab) Sample

Date: 8/01/2023 Time: <u>1032</u> Static Pressure: NA PID (ppm): 0.2



Photo 1: 1st floor indoor air

Photo 2:

Photo 3:

Photo 4:


PID (ppm): ____0.0

#4

Sample ID: <u>08C OA 01 20230801</u> Passive Sampler Type: <u>Passive Outdoor Air Sampler</u> Sample Location: <u>Behind 335 E, Outdoor</u> Duration of Test: <u>2 weeks</u> Analysis: <u>PCE, TCE, cis-1,2-DCE, trans-1,2-DCE, and vinyl chloride</u> Laboratory: <u>Beacon</u>	Photo 1: Outdoor Sampler					
Start (or Grab) Sample	Filoto 1. Outdoor Sampler	Photo 2: Outdoor Sampler				
Date: <u>7/18/2023</u>						
Time: <u>1510</u>						
Static Pressure: <u>NA</u>						
PID (ppm): <u>0.0</u>						
End (or Grab) Sample						
Date: 8/01/2023						
Time: <u>1021</u>						
Static Pressure: NA						

Photo 3:

Photo 4:



Main Area




Main Area





Main Area




Kitchen





Bathroom




Storage room

Photos Taken 06/26/2023 3 Photographic Log

335 E Main St.



Electrical in storage



Main Area


Photos Taken 06/26/2023
Photographic Log



335 E Main St.




Main Area



Main Area



335 E Main St.




Office 1



Office 1





Office 2



Office 2





Sump Pump



Inside sump pit





Ceiling ventilation



Nearby manhole



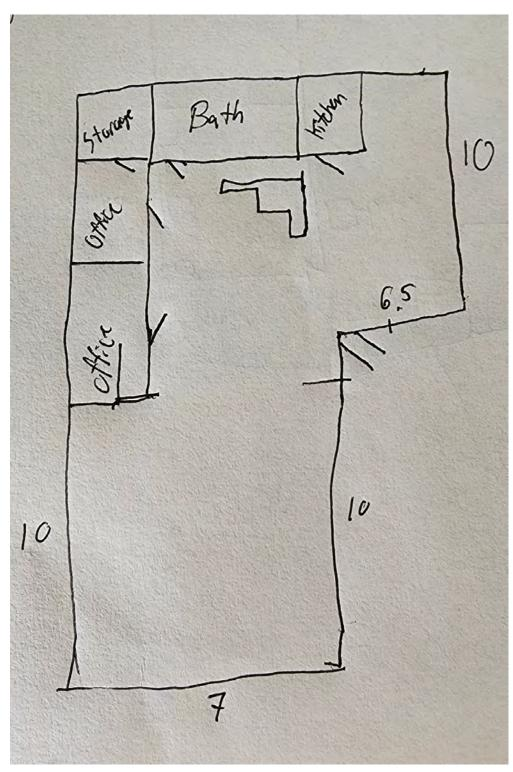
Storm drain



Storm drain

Photos Taken 06/26/2023 10 Photographic Log





Basic building diagram

Photos Taken 06/26/2023 11 Photographic Log



APPENDIX D



Understanding Chemical Vapor Intrusion Testing Results

RR-977 October 2014

From the Lab to You

Chemical vapor samples were taken from underneath your house or building and possibly indoors as well. These samples have been tested by a certified laboratory and a report was issued. The Wisconsin Department of Natural Resources (DNR) uses these test results to determine if people in the building are being exposed to chemical vapors coming from nearby contaminated soil or groundwater, and to decide what, if any, action is needed to prevent this exposure.

Indoor Air Testing Results

If indoor air samples were collected in your house or building, test results from the lab will be compared to the state Vapor Action Level (VAL) for chemicals of concern. The VAL is a chemical compound's numerical value that represents a health hazard risk to no more than 1 in 100,000 people during a lifetime of exposure. If test results show chemical concentrations in your air below the VAL then adverse health effects are extremely rare, even if you were to breathe the chemical at this concentration for your entire life.

Test results showing chemical concentrations in the air at or above the VAL prompt DNR to recommend that exposure to these chemical vapors be reduced. If test results show concentrations significantly above the VAL, or more than one type of chemical vapor is identified in your indoor air, the risk from exposure increases. If the concentration of any indoor chemical vapor greatly exceeds the VAL, DNR is concerned about even short-term exposure and will typically require immediate action to address the problem.

The VAL for each chemical is set by scientific research. It is protective of all people, including those who are most susceptible to adverse health effects.

If test results identify chemicals in your air that are not present in nearby soil or groundwater contamination, it is likely that these vapors are coming from some product or activity in or near your house or building. Many everyday consumer products (e.g., cleaners, solvents, polish, adhesives, lubricants, aerosols, insect repellants, etc.); combustion processes (e.g., smoking, home heating); fuels in attached garages; dry cleaned clothing or draperies; and occupant activities (e.g., craft hobbies), also release chemical vapors into the air.



Sub-slab Soil Gas Testing Results

Soil gas samples were collected from the ground beneath the concrete slab of your building foundation or basement. The lab measured the concentrations of various chemicals in these samples. DNR compares these measurements to the state Vapor Risk Screening Level (VRSL), which identifies the concentration of a chemical in soil gas that scientific research suggests can be a health risk if vapor enters a building. If soil gas measurements exceed the VRSL for a chemical of concern, action to reduce exposure is strongly recommended.

The VRSL is a higher number (higher chemical concentration) than the VAL because it is presumed that concrete building foundations and basement walls will prevent most soil gas from entering a building. Further, any soil gas that does enter a building through cracks, holes, sump pumps, drains, etc., will be diluted to some extent by the indoor air. So, people inside will not be breathing air that includes the full concentration of chemical vapors that exist in the ground.





DNR generally relies on the test results of the sub-slab soil gas samples when determining what, if any, action should be taken related to chemical vapors coming from nearby soil or groundwater contamination. Indoor air quality is highly variable, and it is difficult to make a definitive decision about vapor intrusion based on indoor air sampling alone.

Follow-Up Actions

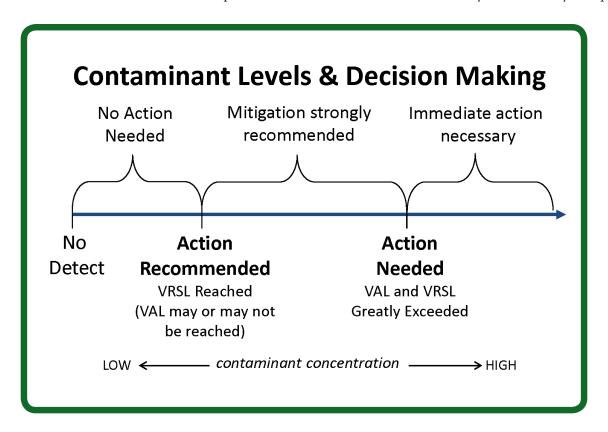
If your test results are less than a VAL for indoor air, or a VRSL for sub-slab soil gas, then the air in the house or building should not present a health concern. Follow-up sampling and testing may be necessary to confirm the results, but no other action is typically suggested.

When test results show soil gas chemical concentrations above a VRSL, both DNR and the Wisconsin Department of

Health Services recommend that owners take action to reduce potential exposure. This typically involves installing a vapor mitigation system that vents chemical vapors from beneath your home or building to the outdoors, similar to a radon mitigation system.

If indoor air concentrations exceed a VAL, but sub-slab concentrations are less than a VRSL, then the chemical vapors are most likely coming from indoor sources. Steps should be taken by the house or building owner to identify the products and practices causing the problem and implement appropriate remedies.

If soil gas mitigation is recommended, a representative of the party who is responsible for the soil or groundwater contamination will contact you to discuss your options.



<u>A Note about Measurement Units:</u> The lab report may include some unfamiliar technical language. The most important point to note is whether or not the test result for a specific chemical exceeds a VAL or VRSL, which are also sometimes referred to, generically, as "screening levels."

The concentration of gaseous pollutants in air is typically described in two different ways: 1) as units of mass per volume, where $\mu g/m3$ represents micrograms of gaseous pollutant per cubic meter of ambient air; and 2) as parts per billion by volume (ppbv), where the volume of a gaseous pollutant is compared to a set volume of ambient air. These are the numbers that are compared to the VAL and VRSL.

For more information, visit dnr.wi.gov/topic/Brownfields/Vapor.html

This document contains information about certain state statutes and administrative rules but does not necessarily include all of the details found in the statutes and rules. Readers should consult the actual language of the statutes and rules to answer specific questions. The Wisconsin Department of Natural Resources provides equal opportunity in its employment, programs, services, and functions under an Affirmative Action Plan. If you have any questions, please write to Equal Opportunity Office, Department of Interior, Washington, D.C. 20240. This publication is available in alternative format upon request. Please call 608-267-3543 for more information.