

January 21, 2019

Doug DeRosa 4504 Gordon Avenue Monona, WI 53716

Subject: January 2019 Air Quality Sampling Results

BRRTS#: 02-13-551928

Dear Mr. DeRosa:

Thank you very much for allowing us to resample the air quality at your property on January 8-9, 2019. This letter provides you the results of that sampling conducted by EnviroForensics, LLC (EnviroForensics) as part of an environmental investigation being performed for the Klinke Cleaners facility located at 4518 Monona Drive in Madison, Wisconsin. This work is all being performed at the direction of the Wisconsin Department of Natural Resources (WDNR). The chemicals being investigated are tetrachloroethene (PCE) and its associated breakdown products, which was a chemical that was formerly used in the dry cleaning process. That chemical is no longer in use by Klinke Cleaners.

One (1) indoor air sample (designated "6404-4504 Gordon Ave-IA-B") was collected from your home's basement. Two (2) sub-slab vapor samples (designated "6404-4504 Gordon Ave-SSV-1" and "6404-4504 Gordon Ave-SSV-2") were collected from beneath the basement floor. A sample location sketch is provided on **Figure 1**.

Sample results are summarized and compared to WDNR standards on the attached **Table 1**. We have also included the laboratory report that relates to each sample. As you will see, there were *no detections* of any of the chemicals of concern in the indoor air sample. As for the vapor beneath your basement slab, although PCE and trichloroethene were detected in one of the samples (at concentrations of 15.9 and 0.41 parts per billion by volume (ppbv), respectively), both results *are well below* the WDNR's residential vapor risk screening levels of 210 and 13 ppbv, respectively. No other chemicals were detected in the sub-slab vapor samples.

This is good news! These sampling results indicate that the risk of vapor intrusion has been eliminated. You can operate the mitigation system fan at your discretion; however, it is no longer needed for PCE vapor mitigation.

If you have any questions or would like to discuss these results, please contact me at 262-290-4001 or by email at bkappen@enviroforensics.com. The WDNR project manager, Mike Schmoller, can also be reached to discuss at 608-275-3303.

Document: 6404-1659 EnviroForensics, LLC

N16 W23390 Stone Ridge Dr, Suite G, Waukesha, WI 53188

Phone: 262-290-4001 • Fax 317-972-7875



We greatly appreciate your help and patience with this matter.

Sincerely

EnviroForensics, LLC

Brian Kappen, PG *Project Manager*

Attachments: Vapor Intrusion Sample Locations

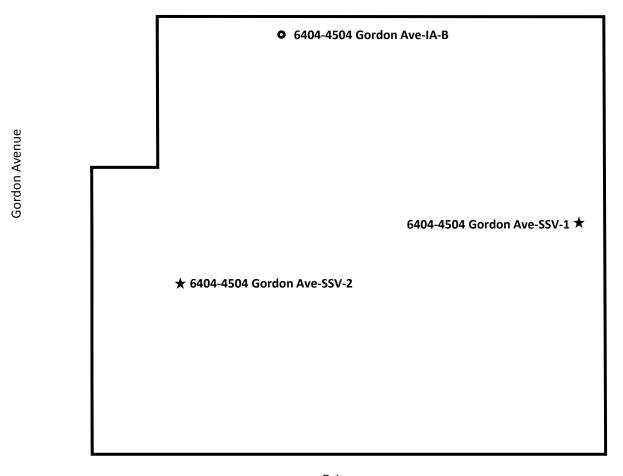
Sample Results Summary Table Laboratory Analytical Report

RR-977 Understanding Chemical Vapor Intrusion Testing Results

Copy: Mike Schmoller, Wisconsin Department of Natural Resources

Steve Klinke, Klinke Cleaners

FIGURE 1 VAPOR INTRUSION SAMPLE LOCATIONS 4504 Gordon Avenue, Monona, Wisconsin



Driveway

Legend

• = Indoor/Outdoor Air Sample

IA-B = Basement

SSV-1 = Sub-Slab Vapor

★ = Sub-Slab Vapor Sampling Port Location





TABLE 1 VAPOR INTRUSION ASSESSMENT ANALYTICAL RESULTS SUMMARY

Klinke Cleaners

4518 Monona Drive, Madison, Wisconsin

Sample Address	Sample Identification	nmple Identification Sample Location Sample Date Mitigation (pre/post)				Trichloroethene
	INDO	OR/OUTDOOR AIR				
	6.2	0.39				
4504 Gordon Avenue	6243-4504 Gordon-IA-1	Basement	5/17/2012	pre	ND	ND
	6243-4504 Gordon-IA-2	1st Floor	5/17/2012	pre	0.27	ND
	6243-4504 Gordon-IA-1	Basement	post	ND	ND	
	6243-4504 Gordon-IA-2	1st Floor	3/19/2013	post	ND	ND
	6404-4504 Gordon Ave-IA-B	Basement	10/18/2018	post	< 0.47	< 0.2
	6404-4504 Gordon Ave-IA-B	Basement	1/9/2019	post	< 0.47	< 0.2
	SU	JB-SLAB VAPOR				
	Residential Vapor Risk	Screening Level			210	13
	6404-4504 Gordon-SS-1	Basement	5/17/2012	pre	130.0	<2
	6404-4504 Gordon Ave-SSV-1	Basement	10/18/2018	post	19.0	< 0.2
4504 Gordon Avenue	6404-4504 Gordon Ave-SSV-2	Basement	10/18/2018	post	1.37	< 0.2
	6404-4504 Gordon Ave-SSV-1	Basement	1/9/2019	post	15.9	0.41
	6404-4504 Gordon Ave-SSV-2	Basement	1/9/2019	post	< 0.47	< 0.2

Notes:

All results reported in units of parts per billion by volume (ppbv)

Vapor risk screening levels calculated according to the procedures described in WDNR Publication RR-800 and subsequent guidance.

Bolded values are above detection limits

ND = Compound not detected





1441 Sadlier Circle West Drive Indianapolis, IN 46239 Ph: 317-351-0885 Fax: 317-351-0882 www.envision-air.com

Mr. Brian Kappen Enviroforensics N16 W. 23390 Stone Ridge Dr Suite G Waukesha, WI 53188

January 18, 2019

EnvisionAir Project Number: 2019-27

Client Project Name: 6404

Dear Mr. Kappen,

Please find the attached analytical report for the samples received January 15, 2019. All test methods performed were fully compliant with local, state, and federal EPA methods unless otherwise noted. The project was analyzed as requested on the enclosed chain of custody record. Please review the comments section for additional information about your results or Quality Control data.

Feel free to contact me if you have any questions or comments regarding your analytical report or service.

Thank you for your business. EnvisionAir looks forward to working with you on your next project.

Yours Sincerely,

Stanley A Hunnicutt

Stanley O. Hunnicutt

Project Manager EnvisionAir, LLC



1441 Sadlier Circle West Drive Indianapolis, IN 46239 Ph: 317-351-0885 Fax: 317-351-0882

www.envision-air.com

Client Name: ENVIROFORENSICS

Project ID: 6404

Client Project Manager: BRIAN KAPPEN

EnvisionAir Project Number: 2019-27

Sample Summary

Canister Pressure / Vacuum

			START	START							<u>Lab</u>
			Date	Time	End Date	End Time	Date	Time	Initial Field	Final Field	Received
Laboratory Sample Number:	Sample Description:	Matrix:	Collected:	Collected:	Collected:	Collected:	Received:	Received	(in. Hg)	(in. Hg)	(in. Hg)
19-105	6404-4504 GORDON AVE-IA-B	Α	1/8/19	18:03	1/9/19	18:08	1/15/19	11:00	-30	-4	-4
19-106	6404-4504 GORDON AVE-SSV-1	Α	1/9/19	18:30	1/9/19	18:35	1/15/19	11:00	-29	-2	-2
19-107	6404-4504 GORDON AVE-SSV-2	Α	1/9/19	18:22	1/9/19	18:27	1/15/19	11:00	-26	-2	-2



1441 Sadlier Circle West Drive Indianapolis, IN 46239 Ph: 317-351-0885 Fax: 317-351-0882 www.envision-air.com

Client Name: ENVIROFORENSICS

Project ID: 6404

Client Project Manager: BRIAN KAPPEN

EnvisionAir Project Number: 2019-27

Analytical Method: TO-15
Analytical Batch: 011619AIR

6404-4504 GORDON

Client Sample ID: AVE-IA-B Sample Collection START Date/Time: 1/8/19 18:03 Sample Collection END Date/Time: 1/9/19 18:08

Envision Sample Number: 19-105 Sample Received Date/Time: 1/15/19 11:00

Sample Matrix: AIR

<u>Compounds</u>	Sample Results ppbv	Reporting Limit ppbv	<u>Flag</u>
cis-1,2-Dichloroethene	< 5	5	
Tetrachloroethene	< 0.47	0.47	
trans-1,2-Dichloroethene	< 10	10	
Trichloroethene	< 0.2	0.2	
Vinyl Chloride	< 0.5	0.5	
4-bromofluorobenzene (surro	gate) 103%		
Analysis Date/Time:	1-16-19/19:19		
Analyst Initials	tjg		



1441 Sadlier Circle West Drive Indianapolis, IN 46239 Ph: 317-351-0885 Fax: 317-351-0882

www.envision-air.com

Client Name: ENVIROFORENSICS

Project ID: 6404

Client Project Manager: BRIAN KAPPEN

EnvisionAir Project Number: 2019-27

Analytical Method: TO-15 **Analytical Batch:** 011619AIR

6404-4504 GORDON

Client Sample ID: AVE-SSV-1 Sample Collection START Date/Time: 1/9/19 18:30 Sample Collection END Date/Time: 1/9/19 18:35

Sample Received Date/Time: 1/15/19 11:00

Envision Sample Number: 19-106 Sample Matrix: AIR

<u>Compounds</u>	Sample Results ppbv	Reporting Limit ppbv	<u>Flag</u>
cis-1,2-Dichloroethene	< 5	5	
Tetrachloroethene	15.9	0.47	
trans-1,2-Dichloroethene	< 10	10	
Trichloroethene	0.41	0.2	
Vinyl Chloride	< 0.5	0.5	
4-bromofluorobenzene (surrog	gate) 102%		
Analysis Date/Time:	1-16-19/19:55		
Analyst Initials	tjg		



1441 Sadlier Circle West Drive Indianapolis, IN 46239 Ph: 317-351-0885 Fax: 317-351-0882 www.envision-air.com

Client Name: ENVIROFORENSICS

Project ID: 6404

Client Project Manager: BRIAN KAPPEN

EnvisionAir Project Number: 2019-27

Analytical Method: TO-15 **Analytical Batch:** 011619AIR

6404-4504 GORDON

Client Sample ID: AVE-SSV-2 Sample Collection START Date/Time: 1/9/19 18:22 Sample Collection END Date/Time: 1/9/19 18:27

Envision Sample Number: 19-107 Sample Received Date/Time: 1/15/19 11:00

Sample Matrix: AIR

<u>Compounds</u>	Sample Results ppbv	Reporting Limit ppbv	<u>Flag</u>
cis-1,2-Dichloroethene	< 5	5	
Tetrachloroethene	< 0.47	0.47	
trans-1,2-Dichloroethene	< 10	10	
Trichloroethene	< 0.2	0.2	
Vinyl Chloride	< 0.5	0.5	
4-bromofluorobenzene (surrog	gate) 98%		
Analysis Date/Time:	1-16-19/20:30		
Analyst Initials	tjg		



1441 Sadlier Circle West Drive Indianapolis, IN 46239 Ph: 317-351-0885 Fax: 317-351-0882 www.envision-air.com

Analytical Report

TO-15 Quality Control Data

EnvisionAir Batch Number: 011619AIR

Method Blank (MB):	MB Results (ppbv)	Reporting Limit (ppbv)	<u>Flags</u>
cis-1,2-Dichloroethene	< 5	5	
Tetrachloroethene	< 0.47	0.47	
trans-1,2-Dichloroethene	< 10	10	
Trichlorethene	< 0.2	0.2	
Vinyl Chloride	< 0.5	0.5	
4-bromofluorobenzene (surrogate)	88%		
Analysis Date/Time:	1-16-19/18:06		
Analyst Initials	tjg		

			LCS/D	LCS	LCSD		
LCS/LCSD	LCS Results (ppbv)	LCSD Results (ppbv)	Conc(ppbv)	Rec.	Rec.	<u>RPD</u>	Flag
Vinyl Chloride	9.1	8.58	10	91%	86%	5.9%	
trans-1,2-Dichloroethene	9.04	8.84	10	90%	88%	2.2%	
cis-1,2-Dichloroethene	8.98	9.01	10	90%	90%	0.3%	
Trichloroethene	10.9	10.8	10	109%	108%	0.9%	
Tetrachloroethene	9.86	9.63	10	99%	96%	2.4%	
4-bromofluorobenzene (surrogate)	103%	100%					
Analysis Date/Time:	1-16-19/16:18	1-16-19/16:56					
Analyst Initials	tjg	tjg					



1441 Sadlier Circle West Drive Indianapolis, IN 46239 Ph: 317-351-0885 Fax: 317-351-0882 www.envision-air.com

Flag Number Comments

CHAIN OF CUSTODY RECORD

EnvisionAir | 1441Sadlier Circle West Drive | Indianapolis, IN 46239 | Phone: (317) 351-0885 | Fax: (317) 351-0882

Client: EnviroForensics 14	C	P.O. N	Number: 2	018-160	3	1						3			
Report NI6 W23390 Stone Address: Suites- Wowkeshay, W	n . 1 h		t Name or 404	Number:			RI	EQUE	STED	PARAME	TERS /				
Report To: B. Kappen		Samp	led by: K	/					/	12/		Lei	VIVI	SIC	NAIR
Phone: (262) 290-400		QA/Q	C Required Lev	: (circle if app	olicable)	only	/	/ /			/ · · · · · · · · · · · · · · · · · · ·		AVI	210	/IN/-VIII
Invoice Address:	Ď	Repor	ting Units i	needed: (cir	rcle) PPMV		Cillis .	TO TO	3/	//	Sampling Type Soil-Gas: □	<u>:</u>		3 7	
Desired TAT: (Please Circle One 1 day 2 days 3 days Std (5	bus days)		oe: 1LC = 1 Liter 6LC = 6 Liter TB = Tedlar TD = Therm	Canister	be	1	15 mil 5. 5	3/		Sold in the second seco	Sub-Slab: 🖼 Indoor-Air: 🔀	Caniste	www.en	vision-air.c <i>Vacuum</i>	om
Air Sample ID	Media Type (see code above)	Coll. Date (Grab/Comp	Coll. Time (Grab/Comp	Coll. Date (Comp. End)	Coll. Time (Comp. End)					Canister Serial #	Flow Controller Serial #	Initial Field (in. Hg)	Final Field (in. Hg)	Lab Received (in. Hg)	EnvisionAir Sample Number
6404-4504 Gordon Ave - IA-B	646	1/8/19	1803	1/9/19	1808		×			19563	05299	-30	-4	-4	19-105
6404-4504 Gordon Ave - 55U-1	146	1/9/19	1830	1/9/19	1835		X			83813	0093	-29	-2	-2	19-106
6404 - 4504 Gordon Ave - 550- Z	ICC	1/9/19	1822	1/9/19	1827		X			2211	0033	-96	-2	-2	19-107
			7												
														prod	
														1 3 4 4 4 4 4 4 4 4 4 4 4 4 4 4 4 4 4 4	
1 3 5											Fa			As all	
	4 4														
	2.													100 T	
Comments:								ě		.5		¥			8

/ Relinguished by:	Date	Date Time Received by:		Date	Time
/h //- h	1/10/19	1700	Fred Kx.		
			Staw Kunnecuto	1/15/19	1100



Understanding Chemical Vapor Intrusion Testing Results

RR-977 October 2014

From the Lab to You

Chemical vapor samples were taken from underneath your house or building and possibly indoors as well. These samples have been tested by a certified laboratory and a report was issued. The Wisconsin Department of Natural Resources (DNR) uses these test results to determine if people in the building are being exposed to chemical vapors coming from nearby contaminated soil or groundwater, and to decide what, if any, action is needed to prevent this exposure.

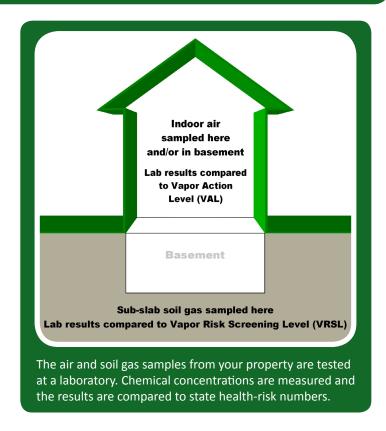
Indoor Air Testing Results

If indoor air samples were collected in your house or building, test results from the lab will be compared to the state Vapor Action Level (VAL) for chemicals of concern. The VAL is a chemical compound's numerical value that represents a health hazard risk to no more than 1 in 100,000 people during a lifetime of exposure. If test results show chemical concentrations in your air below the VAL then adverse health effects are extremely rare, even if you were to breathe the chemical at this concentration for your entire life.

Test results showing chemical concentrations in the air at or above the VAL prompt DNR to recommend that exposure to these chemical vapors be reduced. If test results show concentrations significantly above the VAL, or more than one type of chemical vapor is identified in your indoor air, the risk from exposure increases. If the concentration of any indoor chemical vapor greatly exceeds the VAL, DNR is concerned about even short-term exposure and will typically require immediate action to address the problem.

The VAL for each chemical is set by scientific research. It is protective of all people, including those who are most susceptible to adverse health effects.

If test results identify chemicals in your air that are not present in nearby soil or groundwater contamination, it is likely that these vapors are coming from some product or activity in or near your house or building. Many everyday consumer products (e.g., cleaners, solvents, polish, adhesives, lubricants, aerosols, insect repellants, etc.); combustion processes (e.g., smoking, home heating); fuels in attached garages; dry cleaned clothing or draperies; and occupant activities (e.g., craft hobbies), also release chemical vapors into the air.



Sub-slab Soil Gas Testing Results

Soil gas samples were collected from the ground beneath the concrete slab of your building foundation or basement. The lab measured the concentrations of various chemicals in these samples. DNR compares these measurements to the state Vapor Risk Screening Level (VRSL), which identifies the concentration of a chemical in soil gas that scientific research suggests can be a health risk if vapor enters a building. If soil gas measurements exceed the VRSL for a chemical of concern, action to reduce exposure is strongly recommended.

The VRSL is a higher number (higher chemical concentration) than the VAL because it is presumed that concrete building foundations and basement walls will prevent most soil gas from entering a building. Further, any soil gas that does enter a building through cracks, holes, sump pumps, drains, etc., will be diluted to some extent by the indoor air. So, people inside will not be breathing air that includes the full concentration of chemical vapors that exist in the ground.





DNR generally relies on the test results of the sub-slab soil gas samples when determining what, if any, action should be taken related to chemical vapors coming from nearby soil or groundwater contamination. Indoor air quality is highly variable, and it is difficult to make a definitive decision about vapor intrusion based on indoor air sampling alone.

Follow-Up Actions

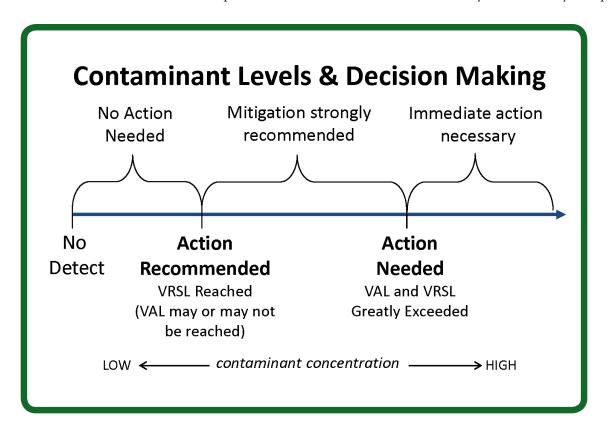
If your test results are less than a VAL for indoor air, or a VRSL for sub-slab soil gas, then the air in the house or building should not present a health concern. Follow-up sampling and testing may be necessary to confirm the results, but no other action is typically suggested.

When test results show soil gas chemical concentrations above a VRSL, both DNR and the Wisconsin Department of

Health Services recommend that owners take action to reduce potential exposure. This typically involves installing a vapor mitigation system that vents chemical vapors from beneath your home or building to the outdoors, similar to a radon mitigation system.

If indoor air concentrations exceed a VAL, but sub-slab concentrations are less than a VRSL, then the chemical vapors are most likely coming from indoor sources. Steps should be taken by the house or building owner to identify the products and practices causing the problem and implement appropriate remedies.

If soil gas mitigation is recommended, a representative of the party who is responsible for the soil or groundwater contamination will contact you to discuss your options.



<u>A Note about Measurement Units:</u> The lab report may include some unfamiliar technical language. The most important point to note is whether or not the test result for a specific chemical exceeds a VAL or VRSL, which are also sometimes referred to, generically, as "screening levels."

The concentration of gaseous pollutants in air is typically described in two different ways: 1) as units of mass per volume, where $\mu g/m3$ represents micrograms of gaseous pollutant per cubic meter of ambient air; and 2) as parts per billion by volume (ppbv), where the volume of a gaseous pollutant is compared to a set volume of ambient air. These are the numbers that are compared to the VAL and VRSL.

For more information, visit dnr.wi.gov/topic/Brownfields/Vapor.html

This document contains information about certain state statutes and administrative rules but does not necessarily include all of the details found in the statutes and rules. Readers should consult the actual language of the statutes and rules to answer specific questions. The Wisconsin Department of Natural Resources provides equal opportunity in its employment, programs, services, and functions under an Affirmative Action Plan. If you have any questions, please write to Equal Opportunity Office, Department of Interior, Washington, D.C. 20240. This publication is available in alternative format upon request. Please call 608-267-3543 for more information.