State of Wisconsin
DEPARTMENT OF NATURAL RESOURCES
2300 N. Dr. Martin Luther King, Jr. Drive
Milwaukee WI 53212-3128

Tony Evers, Governor Preston D. Cole, Secretary Telephone 608-266-2621 Toll Free 1-888-936-7463

TTY Access via relay - 711



September 17, 2019

Mr. Jose Fabian Caballero 3875 W. Kimberly Ave. Greenfield, WI 53221

Subject:

Second Request: Access to Vapor Intrusion Sampling for 2730 W. Layton Ave., Greenfield

Contamination Associated with 2736 W. Layton Ave., Greenfield

DNR BRRTS #: 02-41-558578, FID #: 241439990

Dear Mr. Caballero,

The purpose of this letter is to remind you that the Wisconsin Department of Natural Resources (DNR) would like to conduct vapor intrusion sampling at property at 2730 W. Layton Avenue in order to complete our investigation of the 2736 W. Layton Avenue property.

On August 13, 2019, you were sent a letter seeking permission to collect an air sample from the soil beneath your basement and possibly from within your home to determine whether harmful vapors from chemicals used at the 2736 W. Layton Avenue property may be present on your property or impacting your home. A copy of that letter has been attached for your reference.

In order to proceed, we need a signed access agreement. Please send the signed access agreement to the letterhead address. You can also send a PDF copy to riley.neumann@wisconsin.gov.

Please do not modify the access agreement in any manner, since it may void the agreement. If you have questions or concerns about the wording of the agreement or the testing, please contact me, DNR Project Manager, at (414) 263-8699 or via email at riley.neumann@wisconsin.gov.

Once the signed access agreement is returned, our contractor will send you the information about the sampling date and time.

Chemical vapor intrusion can pose serious health issues in certain cases. The DNR strongly encourages you to sign the access agreement, allowing investigators the opportunity to determine whether chemical vapors are in fact a problem in your home. Please consider taking action in this matter now. Thank you very much for your cooperation.

Sinceraly

Riley D. Neumann

Project Manager / Hydrogeologist

Remediation & Redevelopment Program

Enclosures:

August 13, 2019, letter

Access Agreement Form

Fact Sheets



State of Wisconsin
DEPARTMENT OF NATURAL RESOURCES
2300 N. Dr. Martin Luther King, Jr. Drive
Milwaukee WI 53212-3128

Tony Evers, Governor Preston D. Cole, Secretary Telephone 608-266-2621 Toll Free 1-888-936-7463 TTY Access via relay - 711



August 13, 2019

Mr. Jose Fabian Caballero 2730 W. Layton Ave. Greenfield, WI 53221

Subject:

First Request: Access for Vapor Intrusion Sampling for 2730 W. Layton Ave., Greenfield

Contamination Associated with 2736 W. Layton Ave., Greenfield

DNR BRRTS #: 02-41-558578, FID #: 241439990

Dear Mr. Caballero:

The Wisconsin Department of Natural Resources (DNR) is conducting an investigation of environmental contamination in your neighborhood. The purpose of this letter is to request permission to test your home for vapor intrusion. This testing is part of an ongoing investigation and cleanup of chlorinated volatile organic compounds at 2736 W. Layton Avenue.

Vapor intrusion is the movement of vapors from chemicals in the soil or groundwater into the indoor air. It is very similar to the way that radon gas can move into a home or office. Not only will the results tell us if vapors are present in your home, they will also help us get a better idea as to whether vapors are a concern to the entire neighborhood.

In 2012, a site assessment was completed on the 2736 W. Layton Ave. property, and soil samples were collected in various locations. These samples identified chlorinated solvents at concentrations that exceed DNR residual contaminant levels in the soil. The DNR attempted to contact the previous property owner to conduct a complete site investigation, but the property was acquired by Milwaukee County due to foreclosure before any additional work was completed.

The DNR would like to collect an air sample from the soil beneath your foundation and from the indoor air in your home to determine whether vapors from chemicals used at 2736 W. Layton Avenue may be present in your home and, if so, at what levels. The DNR will pay for the cost of collecting these air samples. It is important that the sampling be conducted to rule out the potential risk to you and your family from vapor intrusion.

We are requesting permission to conduct sampling at your home, and request that you sign and return the attached agreement within 30 days of the date of this letter, by September 12, 2019. Please send the signed agreement back in the self-addressed envelope provided with this letter. You can also send a scanned PDF copy to riley.neumann@wisconsin.gov. Additionally, inform the DNR whether you are occupying the residence or if you have tenants. Lastly, please do not modify the access agreement in any way, as it may void the agreement.

If you have questions or concerns about the wording of the agreement or any other aspect of this request or the testing, please contact me at (414) 263-8699 or via email at <u>riley.neumann@wiconsin.gov</u>. I have enclosed fact sheets describing vapor intrusion for your reference.



Sincerely,

Riley D. Neumann Hydrogeologist / Project Manager Remediation & Redevelopment Program

Enclosures:

Access Agreement Form & Fact Sheets

Wisconsin Department of Natural Resources ACCESS PERMISSION AGREEMENT

I,hereby give permission to		the Wisconsin Department of	
	(Print Name[s])		
			es, agents and contractors, to enter upon and ayton Ave., Greenfield, Wisconsin.
and that is ow	ned by(Print Name)	•	
following pur compounds lo	poses: that the DNR may screen	n the home/business for vapor th the 2736 W. Layton Ave. pa	onsin. The access permission is for the migration from chlorinated volatile organic operty, located near your property. This
(1) (2) (3) (4)	Install and maintain sub-slab vapor probe(s) into the foundation of the home or business. Collect at least three (3) separate vapor samples from the sub-slab probe(s) at different times of the year. Collect, if necessary, a 24 hour indoor air sample on each level of the home or business. Abandon the vapor probe(s) when no longer needed.		
			e date of this signing, when the vapor screening he work, the DNR will inform you in writing.
The property	owner agrees not to damage or	interfere with the use of any s	ub-slab probe installed as permitted herein.
IN WITNESS	S WHEREOF:		
Signature of Property Owner		 D	rate
Print Name		E E	mail Address
Mailing Address			
Area Code and Tel	lephone Number		
TENANT(S) / LESSEE(S) by UNIT NUMBER, ETC.			Mail or fax correspondence regarding this site to:
Name of Tenant(s)/Lessee(s)			WI Dept. of Natural Resources ATTN: Riley Neumann
Tenant(s) phone no	umber		2300 N. Dr. MLK Jr. Drive Riley.Neumann@wisconsin.gov
Tenant(s) email ad	dress		

Wisconsin DNR vapor intrusion quick facts

What is Vapor Intrusion?



Chemicals used in commercial or industrial activities – dry cleaning chemicals, chemical degreasers and petroleum products such as gasoline – are sometimes spilled and leak into nearby soil or groundwater. When this happens, these chemicals may release gases or vapors, which travel from the contaminated groundwater or soil and move into nearby homes or businesses. This is called vapor intrusion.

Why are these chemical vapors a problem?

The chemicals that cause vapor intrusion are known as volatile organic compounds, or VOCs. Even when spilled into soil or water, these chemicals easily evaporate. They don't cause human health problems when they evaporate into the outside air, but when their vapors move into homes or businesses, they may cause long-term health problems for the people who live or work in those buildings. These vapors are usually odorless and colorless and undetectable without special testing equipment.

Why is vapor intrusion a concern?

Exposure to some chemical gases or vapors can cause an increased risk of adverse health effects. Whether or not a person experiences any health effects depends on several factors, including the amount and length of exposure, the toxicity of the chemical, and the individual's sensitivity to the chemical. When harmful chemical vapor intrusion is the result of environmental contamination, the Wisconsin Department of Natural Resources (DNR) requires that steps be taken to reduce or eliminate exposures which could be harmful to human health.

The process when chemical vapors from contaminated soil or groundwater enter a home or other structure is called vapor intrusion.

What should I expect if vapor intrusion is suspected near my home or business?

For businesses or other locations where VOC contamination has been found, the DNR requires that the potential for vapor intrusion be investigated. If you live near a site being cleaned up, you may be contacted by the site owner or others working on the cleanup. Your cooperation and consent will be requested before any testing or sampling is conducted on your property. Ask the person contacting you any questions you have about the work being done, or contact the DNR for more information (see DNR contact information on reverse). For more information about testing for vapor intrusion, see DNR-Pub-RR-954, "What to Expect During Vapor Intrusion Sampling."

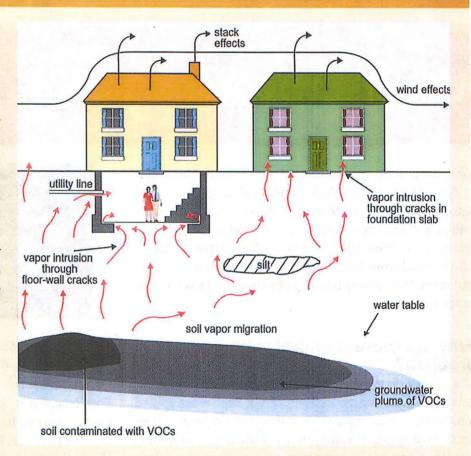




How Vapors Enter a Building

If you live near a commercial or industrial facility or landfill where VOCs have entered either the soil or groundwater, there may be a potential for those chemicals to travel as vapors into your home or business. Vapors can enter buildings in various ways, including through cracks in the foundation and openings for utility lines. Building ventilation and weather can influence the extent of vapor intrusion.

Adapted from U.S. Environmental Protection Agency (EPA) graphic. www.epa.gov/oswer/vaporintrusion/basic.html



Where can I find more information?

Health and vapor-related information can be found at the Wisconsin Department of Health Services (DHS) website at dhs.wisconsin.gov, search "Vapor." For other health-related questions, please contact your local health department: www.dhs.wisconsin.gov/localhealth.

For more DNR information, please visit the DNR's Remediation and Redevelopment (RR) Program's Vapor Intrusion page at dnr.wi.gov/topic/Brownfields/Vapor.html.

Additional information can be obtained through the DNR field office in your region. To find the correct office, visit the RR Program Staff Contacts page at dnr.wi.gov/topic/Brownfields/Contact.html or call the RR Program at (608) 266-2111.

This document contains information about certain state statutes and administrative rules but does not necessarily include all of the details found in the statutes and rules. Readers should consult the actual language of the statutes and rules to answer specific questions. The Wisconsin Department of Natural Resources provides equal opportunity in its employment, programs, services, and functions under an Affirmative Action Plan. If you have any questions, please write to Equal Opportunity Office, Department of Interior, Washington, D.C. 20240. This publication is available in alternative format upon request. Please call 608-267-3543 for more information.

Wisconsin DNR vapor intrusion quick facts

Why Test for Vapor Intrusion?



Vapor intrusion is likely an unfamiliar term to you, and hearing that your property should be tested for possible chemical vapor intrusion may cause you some concern. That is understandable, and this information sheet is designed to answer basic questions many people have. Please refer to DNR PUB-RR-892, "What is Vapor Intrusion?" for a summary discussion of the term "vapor intrusion."

Most cases of vapor intrusion will pose no immediate threat to your health and safety. However, when other neighborhood properties are contaminated, it is wise to get your home or building tested to determine if there is any cause for concern. If potentially harmful chemical vapors are detected inside your home or building, the Department of Natural Resources (DNR), working in collaboration with other health and environmental professionals, will help you come up with a solution to protect you and your family.

Please consider the following factors when deciding whether to allow access for sampling:

Peace of mind

If there's a chance that chemical vapor or soil gas is seeping into your home or business, testing can determine whether it really is and to what extent. If testing reveals a problem, then steps can be taken to resolve it, making the indoor air you breathe safer for you and your family. Like radon gas, vapors from nearby soil or groundwater contamination can be diverted from beneath your home or office building and safely expelled into the outdoors, thus improving air quality inside your home or building.

The goal of sampling a residence or business is to eliminate as many of the unknowns as possible and safely address any concerns.

Who pays for testing?

You didn't cause this problem, so you don't have to pay for testing just as long as you allow reasonable and timely access to have testing done. The cost of sampling at potentially impacted residences or workplaces, like yours, is covered by the responsible party (the person or business legally obligated to investigate and clean up the contamination). In some cases, it's paid for directly by DNR, the Department of Health Services (DHS), or some other agency. Vapor sampling will be performed by a professional, and samples will be sent to a specialized lab for analysis.

Trained professionals and experts oversee the process

Multiple state and local agencies often work together to determine if vapor intrusion is a potential health risk in an area. The DNR, DHS, local health officials, the responsible party and environmental consultants are working together to ensure that quality samples are taken and that all results are given extensive review. It is important to gather the information in order to adequately understand if or where there may be a risk of vapor intrusion in your neighborhood.



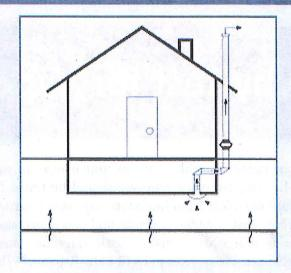


A simple, cost effective solution exists

If vapor intrusion is a problem in a house or building, it can generally be solved by installing a vapor mitigation system. These sub-slab depressurizing systems are similar to those used to eliminate radon gas underneath homes, and have been used for years in a safe and effective manner. If the source of the vapor is tied to a responsible party, they will often pay to have a system installed at your home. The annual upkeep and operation of a typical system is generally less than \$100 per year, mostly for electricity. These annual costs are typically the responsibility of the homeowner.

How will I know if the vapors have been eliminated?

After a vapor mitigation system is installed, followup testing of indoor air typically takes place three to six months later. The systems are usually considered permanent fixtures of the building. In cases where the source of the vapor is completely eliminated, the systems should no longer be needed.



If potentially harmful chemical vapor intrusion is detected in a home or business, the most common solution is to install a sub-slab depressurization system. This system captures and redirects soil vapors from below the building foundation before they enter the indoor air. Vapors are vented outside of the building where they disperse into the air and are rendered harmless.

Sub-slab depressurization systems also prevent radon from entering homes, which is an added health benefit in radon-prone areas.

Where can I find more information?

Health and vapor-related information can be found at the Wisconsin Department of Health Services (DHS) website at dhs.wisconsin.gov, search "Vapor." For other health-related questions, please contact your local health department: www.dhs.wisconsin.gov/localhealth.

For more DNR information, please visit the DNR's Remediation and Redevelopment (RR) Program's Vapor Intrusion page at dnr.wi.gov/topic/Brownfields/Vapor.html.

Additional information can be obtained through the DNR field office in your region. To find the correct office, visit the RR Program Staff Contacts page at dnr.wi.gov/topic/Brownfields/Contact.html or call the RR Program at (608) 266-2111.

This document contains information about certain state statutes and administrative rules but does not necessarily include all of the details found in the statutes and rules. Readers should consult the actual language of the statutes and rules to answer specific questions. The Wisconsin Department of Natural Resources provides equal opportunity in its employment, programs, services, and functions under an Affirmative Action Plan. If you have any questions, please write to Equal Opportunity Office, Department of Interior, Washington, D.C. 20240. This publication is available in alternative format upon request. Please call 608-267-3543 for more information.

Wisconsin DNR vapor intrusion quick facts

What to Expect During Vapor Intrusion Sampling



The sampling procedure for vapor intrusion is performed by health and environmental professionals. It involves drilling one or more small holes into the basement or lowest level of your building, collecting a vapor sample from those holes - also called ports - and then sending the sample to a specialized lab for analysis. This is called sub-slab sampling. Sampling professionals try to minimize any inconveniences to you by informing you up front on what to expect and working with your schedule on the days of sampling.

Vapor sampling provides information about the extent of potential contamination in your neighborhood.

Should I be on site for the sampling?

It's up to you. Sampling professionals will need to be let in to install the testing equipment and collect the samples. The arrangements you make are completely dependent on your availability and comfort level with others on your property.

How many times will sampling professionals enter my property, and how is sampling done?

In general, you should plan on two or three visits over two or three days. While the actual sampling procedure and schedule may vary, the following provides a typical approach:

Day 1: The first day includes locating suitable locations for port installation, then drilling and installing the ports. This usually takes about an hour or two.

Day 2: The second day involves attaching the collection canister to the port to begin collecting the samples. A 24-hour indoor air sampling kit may also be set up. This visit will also take an hour or two.

Day 3: The third day is a shorter visit to gather all of the sampling equipment and seal off the ports. Sometimes the port site is left in place in case samples may need to be collected in the future.

Why not take indoor air samples instead of sub-slab samples?

Indoor air quality often changes from day to day, creating misleading assumptions about long-term indoor air quality. Indoor air quality may be affected by vapors given off by household or commercial products including paints, glues, fuels, cleaners, cigarette smoke, aerosol sprays, new carpeting or furniture. Also, any outdoor air that enters the inside of your house may also contain vapors which can alter test results. By itself, indoor air testing will not necessarily confirm that the vapors in the indoor air are entering a building from underground sources. However, indoor air samples are usually collected at the same time as the sub-slab samples for comparison purposes.






What if there is a crawl space instead of a basement?

If there is a crawl space or a basement with a dirt floor, it is not possible to install a port. In these cases, a sample of air is collected from the crawl space or basement over a 24 hour period. Sometimes a port can be installed in the side wall of the foundation.

Who pays for testing, and when will I get the results?

In many cases, the responsible party (the person or business legally obligated to investigate and clean up the environmental contamination) pays for the testing. The responsible party may also pay for the installation of a mitigation system if it is necessary. Sometimes, other parties such as DNR or the Dept. of Health may pay for testing. As long as the property owner provides reasonable and timely access for testing, rarely would they be responsible for the cost.

The laboratory results are usually available in two to four weeks and will be shared with you through a state or local health agency, the Wisconsin DNR, the responsible party or a hired consultant. An explanation of the findings and additional steps to be taken, if any, will also be provided.



A sub-slab vapor sampling system is usually in place for a day or two during the sampling process. The metal canisters (foreground) collect the vapor sample from the port (smaller canister in back of photo). The same canisters can be used to collect indoor air samples.

Where can I find more information?

Health and vapor-related information can be found at the Wisconsin Department of Health Services (DHS) website at dhs.wisconsin.gov, search "Vapor." For other health-related questions, please contact your local health department: www.dhs.wisconsin.gov/localhealth.

For more DNR information, please visit the DNR's Remediation and Redevelopment (RR) Program's Vapor Intrusion page at dnr.wi.gov/topic/Brownfields/Vapor.html.

Additional information can be obtained through the DNR field office in your region. To find the correct office, visit the RR Program Staff Contacts page at dnr.wi.gov/topic/Brownfields/Contact.html or call the RR Program at (608) 266-2111.

This document contains information about certain state statutes and administrative rules but does not necessarily include all of the details found in the statutes and rules. Readers should consult the actual language of the statutes and rules to answer specific questions. The Wisconsin Department of Natural Resources provides equal opportunity in its employment, programs, services, and functions under an Affirmative Action Plan. If you have any questions, please write to Equal Opportunity Office, Department of Interior, Washington, D.C. 20240. This publication is available in alternative format upon request. Please call 608-267-3543 for more information.