LAKE EAU GALLE PUBLIC SURVEY AND APM PLAN PRESENTATION

Survey results and plant management questions.

July 19, 2023



PUBLIC SURVEY RESULTS

- × 63 out ≈90 surveys returned (70%)
- × 47.3% from the upper half of the lake
- × 52.7% from the lower half of the lake
- × 88.5% own the residence
 - + 43.3% permanent
 - + 46.6% seasonal/vacation
 - + 6.7% undeveloped
 - + 3.3% farm
- Average time at the lake = 20.4 years (1-95 yrs)

LAKE USES/LAKE ISSUES - BASED ON 1,2,3RD RANKINGS

Top Uses

- + Rest/relaxation
- + Pontoon tours
- + Wildlife viewing
- + Canoe/Kayaking

Lessor uses

- + Sailing
- + Jetskis
- + Waterskiing/tubing
- + Speed boating

× Worst issues

- + Too much weed growth
- + Green water
- + Too shallow

Not issues

- + Fishing
- + Public use
- + Invasive species
- + Too deep
- + Maintenance of the boat landing

DO THE SURVEY QUESTIONS ACCURATELY REFLECT PEOPLES' OPINION?

* Time at the lake

- + 1-10 years, 11-20 years, >20 years
 - × No differences really stand out except one

Upper half (north, upstream) vs. Lower half (south, downstream)

- Too much weed growth (2x greater concern in the upper half)
- + Low water (4x greater concern in the upper half)
- Water too shallow (almost 2x greater concern in the upper half)
- + Green water, floating vegetation, and watersports (much more concern in the lower half)

WATER QUALITY

Changes

- + Better 1.6%
- + Worse 79.4%
- + Same 12.7%
- + IDK 6.3%

× Current

- + Excellent "zero"
- + Good 3.2%
- + Fair 38.1%
- + Poor 33.3%
- + Very poor 22.2%

What has been impacted by water quality? (25% or more)

- + Watersports sometimes (25.4%)
- + Swimming sometimes (39.7%) and often (34.9%)
- + Boating sometimes (28.6%)

AQUATIC PLANT GROWTH

× Growth

- + Increased (85.7%)
- + Decreased "zero"
- + Same (7.9%)
- + IDK (6.3%)

× Abundance

- + Too little (4.8%)
- + Just right (3.2%)
- + Too much (87.3%)

Algae (green water)

Increased (74.6%) Decreased (1.6%) Same (9.5%) IDK (11.1%)

Impacting (>25%)

- + Fishing sometimes
- + Swimming sometimes and often
- + Boating sometimes
- + Non-motor sometimes
- + Viewing -sometimes

AQUATIC PLANT GROWTH

× Growth

+ Increased (85.7%)

- **×** Abundance
 - + Too little (4.8%)

- Impacting (>25%)
 - + Fishing sometimes

- + Deci
- + Sam
- + IDK

What do you call a lake with no plants and clear water?

ng – nes and


_

nes

Algae (green water)

Increased (74.6%) Decreased (1.6%) Same (9.5%) IDK (11.1%)

- + Non-motor sometimes
- + Viewing -sometimes



WHO SHOULD BE RESPONSIBLE FOR AQUATIC PLANT CONTROL?

- × WDNR − 63.5%
- × County − 36.5%
- × LEGA − 33.3%
- ★ Property Owners 25.4%
- × Town − 19%
- Nature 7.9%

Physical Removal by Property Owners?

- Yes 30.2%
- No 58.7%

WHO SHOULD BE RESPONSIBLE FOR AQUATIC PLANT CONTROL?

×	Who	>20yrs on lake	11-20yrs on lake	1-10yrs on lake
×	Gov. (Town, County, DNR)	57.6%	68.7%	84.0%
*	LEGA	24.2%	18.8%	8.0%
×	Property Owners	18.2%	12.5%	8.0%
	Totals	100%	100%	100%

PEPTH OF THE LAKE

Changes

- + Deeper "zero"
- + Shallower 85.7%
- + Same 6.3%
- + IDK 3.4%

- What has been impacted by depth? (25% or more)
 - + Boating sometimes (30.2%)

PEPTH OF THE LAKE

Changes

- + Deeper "zero"
- + Shallower 85.7%
- + Same 6.3%
- + IDK 3.4%

- What has been impacted by depth? (25% or more)
 - + Boating sometimes (30.2%)

What do you call a lake without water?



AQUATIC INVASIVE SPECIES

- What have you heard of?
 - Zebra mussels (82.5%)
 - Carp (84.1%)
 - Eurasian watermilfoil (55.6%)
 Curly-leaf pondweed (34.9%)
 - Purple loosestrife (20.6%)
- AIS Workshop to learn more?
 - Yes 38.1%
 - No 41.3%











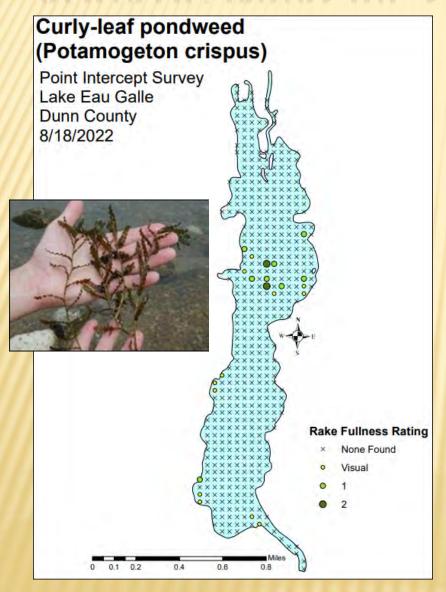


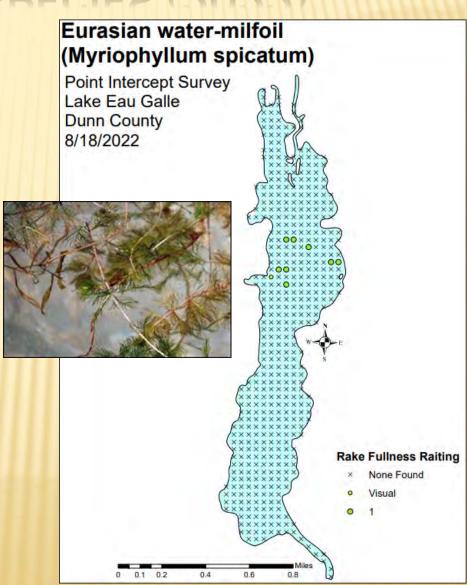






AQUATIC INVASIVE SPECIES (2022)





CURRENT STATUS OF THE AQUATIC PLANT COMMUNITY (2022)

- × 486 points, 345 points were navigable
- × 171 points in the littoral zone (7ft or less)
- × 107 points with vegetation
- * 11 different species of aquatic plants



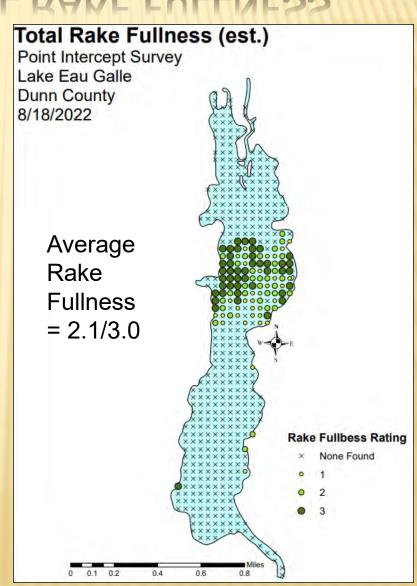






NATIVE PLANTS AND TOTAL RAKE FULLNESS

- Coontail (84%)
- Slender waterweed (53%)
- Common watermeal (47%)
- Flat-stem pondweed (14%)
- Curly-leaf pondweed (9%)
- Long-leaf pondweed (8%)
- Eurasian watermilfoil (7%)
- Small duckweed (6%)
- Horned pondweed (3%)
- Sago pondweed (2%)
- Water stargrass (1%)



WHAT NECESSITATES AQUATIC PLANT MANAGEMENT?

- WI-DNR (general concerns expressed by many)
 - + Are there demonstrated ecological changes as a result of one or more specific aquatic plants (target plants)?
 - × Aquatic plant distribution
 - Has the target plant(s) spread?
 - × Aquatic plant density
 - Has the target plant(s) gotten more dense?
 - × Aquatic plant diversity
 - * Has the spread and density impacted more desirable aquatic plants (non-target plants)?
 - + Is lake use restricted or obstructed?
 - × What, When, and Where?

AQUATIC PLANT MANAGEMENT ALTERNATIVES

Action	Support	Oppose	More Info
No management	1.6	77.8	11.1
Physical removal	79.4	6.3	6.3
Snorkel/scuba	60.3	6.3	23.8
DASH	54.0	1.6	33.3
Mech. Harvesting	65.1	11.1	17.5
Herbicides	31.7	25.4	33.3
Bio-control	34.9	6.3	47.6
Bottom barriers	34.9	14.3	39.7
Dredging	84.1	4.8	6.3
Drawdown	47.6	17.5	23.8

Most Supported: Dredging, Mechanical Harvesting, Physical Removal, Drawdown, and Herbicide

*based on 1st, 2nd, and 3rd choices

LAKE EAU GALLE ASSOCIATION (LEGA)

- × 95.2% of respondents know of LEGA
- × 59% have been to a meeting
- × 81% are current members
- Communications
 - + Satisfied 66.7%
 - + Dissatisfied 6.0%
- Meeting Frequency
 - + Satisfied 63.5%
 - + Dissatisfied 1.6%
- Atmosphere
 - + Satisfied 57.1%
 - + Dissatisfied 0.0%

- Getting things done
 - + Satisfied 65.1%
 - + Dissatisfied 0.0%
- Community cooperation
 - + Satisfied 58.8%
 - + Dissatisfied 3.2%
- Financial management
 - + Satisfied 52.4%
 - + Dissatisfied 0.0%
- Addresses concerns of constituency
 - + Satisfied 58.7%
 - + Dissatisfied 0.0%
- The rest either didn't respond or chose IDK.