CORRESPONDENCE/MEMORANDUM

DATE: September 23, 2010

TO: Bob Masnado – WT/3

FROM: Kari Fleming - Biomonitoring Coordinator, Bureau of Watershed Management

SUBJECT: SLH Biomonitoring Results for Silver Lake Ambient Sites

Attached is a copy of the "Ambient Toxicity Test Report Form", which summarizes the toxicity tests completed by the University of Wisconsin-Madison's State Laboratory of Hygiene (SLH) with samples collected in August, 2010 from Silver Lake (Waushara County).

Acute Toxicity Tests

No toxicity was observed. No statistical difference was noted between ambient lake samples and lab water controls. Please see the attached report for more details.

Chronic Toxicity Tests

No toxicity was observed to *Pimephales promelas* (fathead minnow) or *Selenastrum capricornutum* (algae). No statistical difference was noted between ambient lake samples and lab water controls. The *Ceriodaphnia dubia* (water flea) chronic test was inconclusive due to poor performance of the lab organisms. Please see the attached report for more details.

If you have any questions concerning this report or biomonitoring in general, please call me at (608) 267-7663 or email to: *Kari.Fleming@dnr.state.wi.us*.

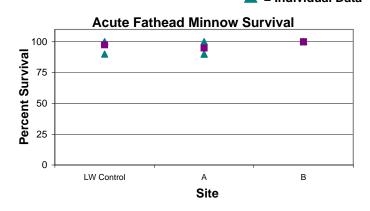


AMBIENT TOXICITY TEST REPORT FORM

			GEI	NERAL INFORMA	ATION							
PROJI	ECT NAME:	Silver Lake amb	ient sites	LABO	ORATORY	' NAME:	Wisconsin S	State Laborato	ry of Hygiene			
				RI	EPORT N	JMBER:	FV000150-	151				
REPO	ORT TYPE:	✓ Original	Amended		original repo							
				MPLE INFORMA	• •							
			- 3A	INFLE INFORMA	TION							
SAMPLE	LAB								ION NO.			
NO.	NO.	FIELD NO.		SITE DESC				(SWIMS, STOR	RET or LAT/LONG)			
1	FV000150	A		Sample L								
2	FV000151	В		Sample L	ocation B	В						
3												
4												
5												
6												
	5	SAMPLE COLLECT	ION	SAMPLE TEN	иР. °С		HAND		SAMPLE			
SAMPLE	SAMPLE	SAMPLING	DATE at			pH at	DELIVER?	HOLD TIME				
NO.	TYPE	DATE	LAB	COLLECTION	AT LAB	LAB	(If Yes, <u><</u> 4 hr?)	≤ 36 HR?	TABLE?			
1	GRAB	08/08/2010	08/10/2010	26.1	26.1 3.7				✓ Yes No			
2	GRAB	08/08/2010	08/10/2010	25.6	3.8	8.56	Yes V No		✓ Yes No			
3							Yes No					
4							Yes No		Yes No			
5							Yes No	= =	Yes No			
6							Yes No					
	Describe ar	y unusual conditions dui	ring sampling that n	nav influence test resu	lts. (see Part	6.1.2 of the						
C	OMMENTS:	,	J - , J									
	O											
			Т	EST INFORMATI	ON							
			ACUTE		011			CHRONIC				
			ACUIE	<u> </u>				CHRONIC				
Date Test	Initiated:		08/10/20	10			0	8/10/2010				
				QA/QC CONDITIO	MC							
			· ·									
				.,,,,,,,,,,,,,,,,,,,,,,,,,,,,,,,,,,,,,,	110		CUTE		DONIC			
T	intoin	al al min a to at 2 (20)					CUTE		RONIC			
		ed during test? (20 ±	± 1°C or 25 ± 1°			✓ Yes	No	✓ Yes	No			
Dissolved o	xygen <u>></u> 4.0	mg/l throughout tes	± 1°C or 25 ± 1° t?			✓ Yes	No No	✓ Yes ✓ Yes	No No			
Dissolved o pH maintair	xygen <u>></u> 4.0 ned within 6.0	mg/l throughout tes) - 9.0 s.u. throughc	± 1°C or 25 ± 1° t? out test?	°C)		✓ Yes ✓ Yes	No No No	✓ Yes ✓ Yes ✓ Yes	No No No			
Dissolved o pH maintair Concurrent	xygen \geq 4.0 ned within 6.0 or monthly re	mg/l throughout tes) - 9.0 s.u. througho eference tests withi	± 1°C or 25 ± 1° t? out test? n acceptable lin	°C)		✓ Yes ✓ Yes ✓ Yes ✓ Yes	No No No No	✓ Yes ✓ Yes ✓ Yes ✓ Yes ✓ Yes	No No No No			
Dissolved opH maintair Concurrent Tests condu	xygen ≥ 4.0 ned within 6.0 or monthly roucted in a ca	mg/l throughout tes 0 - 9.0 s.u. througho eference tests withing the dioxide atmosp	± 1°C or 25 ± 1° t? out test? n acceptable lin	°C) nits? ut test?		✓ Yes ✓ Yes	No No No No	✓ Yes ✓ Yes ✓ Yes ✓ Yes ✓ Yes ✓ Yes	No No No No No			
Dissolved o pH maintain Concurrent Tests condu Light intens	xygen ≥ 4.0 ned within 6.0 or monthly roucted in a ca ity for Selena	mg/l throughout tes 0 - 9.0 s.u. throughout eference tests withing the dioxide atmost astrum maintained	± 1°C or 25 ± 1° t? out test? n acceptable lin phere througho throughout test	°C) nits? ut test? ? (4,300 ± 430 lux		✓ Yes ✓ Yes ✓ Yes ✓ Yes ✓ Yes	No No No No No	V Yes	No No No No No No No			
Dissolved o pH maintair Concurrent Tests condu Light intens Were samp	xygen ≥ 4.0 ned within 6.0 or monthly roucted in a cality for Selenates modified	mg/l throughout tes 0 - 9.0 s.u. througho eference tests withing the dioxide atmosp	± 1°C or 25 ± 1° t? out test? n acceptable lin phere througho throughout test	°C) nits? ut test? ? (4,300 ± 430 lux		✓ Yes ✓ Yes ✓ Yes ✓ Yes	No No No No No	✓ Yes ✓ Yes ✓ Yes ✓ Yes ✓ Yes ✓ Yes	No No No No No			
Dissolved o pH maintair Concurrent Tests condu Light intens Were samp	xygen ≥ 4.0 ned within 6.0 or monthly roucted in a ca ity for Selena	mg/l throughout tes 0 - 9.0 s.u. throughout eference tests withing the dioxide atmost astrum maintained	± 1°C or 25 ± 1° t? out test? n acceptable lin phere througho throughout test	°C) nits? ut test? ? (4,300 ± 430 lux		✓ Yes ✓ Yes ✓ Yes ✓ Yes ✓ Yes	No No No No No	V Yes	No No No No No No No			
Dissolved o pH maintair Concurrent Tests condu Light intens Were samp	xygen ≥ 4.0 ned within 6.0 or monthly roucted in a cality for Selenates modified	mg/l throughout tes 0 - 9.0 s.u. throughout eference tests withing the dioxide atmost astrum maintained	± 1°C or 25 ± 1° t? out test? n acceptable lin phere througho throughout test	°C) nits? ut test? ? (4,300 ± 430 lux		✓ Yes ✓ Yes ✓ Yes ✓ Yes ✓ Yes	No No No No No	V Yes	No No No No No No No			
Dissolved o pH maintair Concurrent Tests condu Light intens Were samp	xygen ≥ 4.0 ned within 6.0 or monthly roucted in a cality for Selenates modified	mg/l throughout tes 0 - 9.0 s.u. throughout eference tests withing the dioxide atmost astrum maintained	± 1°C or 25 ± 1° t? out test? n acceptable lin phere througho throughout test	°C) nits? ut test? ? (4,300 ± 430 lux		✓ Yes ✓ Yes ✓ Yes ✓ Yes ✓ Yes	No No No No No	V Yes	No No No No No No No			
Dissolved of pH maintain Concurrent Tests condu Light intens Were samp	xygen ≥ 4.0 ned within 6.0 or monthly roucted in a cality for Selenates modified	mg/l throughout tes 0 - 9.0 s.u. throughout eference tests withing the dioxide atmost astrum maintained	± 1°C or 25 ± 1° t? out test? n acceptable lin phere througho throughout test	°C) nits? ut test? ? (4,300 ± 430 lux		✓ Yes ✓ Yes ✓ Yes ✓ Yes ✓ Yes	No No No No No	V Yes	No No No No No No No			
Dissolved of pH maintain Concurrent Tests condu Light intens Were samp	xygen ≥ 4.0 ned within 6.0 or monthly roucted in a cality for Selenates modified	mg/l throughout tes 0 - 9.0 s.u. throughout eference tests withing the dioxide atmost astrum maintained	± 1°C or 25 ± 1° t? out test? n acceptable lin phere througho throughout test	°C) nits? ut test? ? (4,300 ± 430 lux		✓ Yes ✓ Yes ✓ Yes ✓ Yes ✓ Yes	No No No No No	V Yes	No No No No No No No			
Dissolved of pH maintain Concurrent Tests condu Light intens Were samp	xygen ≥ 4.0 ned within 6.0 or monthly roucted in a cality for Selenates modified	mg/l throughout tes 0 - 9.0 s.u. throughout eference tests withing the dioxide atmost astrum maintained	± 1°C or 25 ± 1° t? out test? n acceptable lin ohere througho throughout test' filtration, aeration,	°C) nits? ut test? ? (4,300 ± 430 lux)	✓ Yes ✓ Yes ✓ Yes ✓ Yes ✓ Yes	No No No No No	V Yes	No No No No No No No			
Dissolved of pH maintain Concurrent Tests condu Light intens Were samp	xygen ≥ 4.0 ned within 6.0 or monthly roucted in a cality for Selenates modified	mg/l throughout tes 0 - 9.0 s.u. throughout eference tests withing the dioxide atmost astrum maintained	± 1°C or 25 ± 1° t? out test? n acceptable lin ohere througho throughout test' filtration, aeration,	nits? ut test? ? (4,300 ± 430 lux chem addition)) RY	✓ Yes ✓ Yes ✓ Yes ✓ Yes ✓ Yes	No No No No No	V Yes	No No No No No No No			
Dissolved of pH maintain Concurrent Tests condu Light intens Were samp	xygen ≥ 4.0 ned within 6.0 or monthly roucted in a cality for Selenates modified	mg/l throughout tes 0 - 9.0 s.u. throughout eference tests withing about dioxide atmost astrum maintained a prior to testing? (ex.	t? but test? n acceptable lin phere througho throughout test filtration, aeration,	nits? ut test? ? (4,300 ± 430 lux chem addition) VATER CHEMIST ted in mg/L, except ph) 'RY I and Conduc	✓ Yes ✓ Yes ✓ Yes ✓ Yes ✓ Yes ✓ Yes	No No No No No	✓ Yes	No No No No No No No			
Dissolved o pH maintair Concurrent Tests condu Light intens Were samp C	xygen ≥ 4.0 ned within 6.0 or monthly ructed in a ca ity for Selena les modified OMMENTS:	mg/l throughout tes 0 - 9.0 s.u. throughout eference tests withing the dioxide atmost astrum maintained	± 1°C or 25 ± 1° t? out test? n acceptable lin ohere througho throughout test' filtration, aeration,	nits? ut test? ? (4,300 ± 430 lux chem addition) VATER CHEMIST ted in mg/L, except ph) RY	✓ Yes ✓ Yes ✓ Yes ✓ Yes ✓ Yes ✓ Yes ✓ DISS	No No No No No	V Yes	No No No No No No No No No			
Dissolved o pH maintain Concurrent Tests condu Light intens Were samp C	xygen ≥ 4.0 ned within 6.0 or monthly ructed in a ca ity for Selena les modified OMMENTS:	mg/l throughout tes 0 - 9.0 s.u. throughout eference tests withing about dioxide atmost astrum maintained a prior to testing? (ex.	t? but test? n acceptable lin phere througho throughout test filtration, aeration,	nits? ut test? ? (4,300 ± 430 lux chem addition) VATER CHEMIST ted in mg/L, except plant and addition are considered as a con) 'RY I and Conduc	✓ Yes ✓ Yes ✓ Yes ✓ Yes ✓ Yes ✓ Yes ✓ DISS	No No No No No No	✓ Yes	No No No No No No No No Conductivity			
Dissolved o pH maintain Concurrent Tests condu Light intens Were samp C	xygen ≥ 4.0 ned within 6.0 or monthly ructed in a ca ity for Selena les modified OMMENTS: SAMPLE NO.	mg/l throughout tes 0 - 9.0 s.u. throughout tes 0 - 9.0 s.u. throughout tes eference tests within bon dioxide atmost estrum maintained of prior to testing? (ex.)	t? t? out test? n acceptable lin phere througho throughout test. filtration, aeration, V (All values repor	PC) nits? ut test? ? (4,300 ± 430 lux chem addition) VATER CHEMIST ted in mg/L, except plant and the mg/L, except plant and th) RY I and Conduc	✓ Yes ✓ Yes ✓ Yes ✓ Yes ✓ Yes ✓ Yes ✓ DISS	No N	✓ Yes ✓ Hes ✓ Yes ✓ After Warming	No No No No No No No Conductivity (µS)			
Dissolved o pH maintain Concurrent Tests condu Light intens Were samp C SAMPLE TYPE	xygen ≥ 4.0 ned within 6.0 or monthly ructed in a ca ity for Selena les modified OMMENTS: SAMPLE NO. 1	mg/l throughout tes 0 - 9.0 s.u. throughout tes 0 - 9.0 s.u. throughout tes eference tests within bon dioxide atmost estrum maintained of prior to testing? (ex.) HARDNESS	t1°C or 25 ± 1° t? put test? n acceptable lin phere throughout test' filtration, aeration, V (All values repor	PC) nits? ut test? ? (4,300 ± 430 lux chem addition) VATER CHEMIST ted in mg/L, except plant and the mg/L, except plant and th	RY I and Conduc	✓ Yes ✓ Yes ✓ Yes ✓ Yes ✓ Yes ✓ Yes ✓ DISS	No N	✓ Yes ✓ Hes ✓ Yes	No No No No No No No Conductivity (µS)			
Dissolved o pH maintain Concurrent Tests condu Light intens Were samp C	xygen ≥ 4.0 ned within 6.0 or monthly ructed in a ca ity for Selena les modified OMMENTS: SAMPLE NO. 1	mg/l throughout tes 0 - 9.0 s.u. throughout tes 0 - 9.0 s.u. throughout tes eference tests within bon dioxide atmost estrum maintained of prior to testing? (ex.) HARDNESS	t1°C or 25 ± 1° t? put test? n acceptable lin phere throughout test' filtration, aeration, V (All values repor	PC) nits? ut test? ? (4,300 ± 430 lux chem addition) VATER CHEMIST ted in mg/L, except plant and the mg/L, except plant and th	RY I and Conduc	✓ Yes ✓ Yes ✓ Yes ✓ Yes ✓ Yes ✓ Yes ✓ DISS	No N	✓ Yes ✓ Hes ✓ Yes	No No No No No No No Conductivity (µS)			
Dissolved o pH maintain Concurrent Tests condu Light intens Were samp C SAMPLE TYPE	xygen ≥ 4.0 ned within 6.0 or monthly ructed in a ca ity for Selena les modified OMMENTS: SAMPLE NO. 1	mg/l throughout tes 0 - 9.0 s.u. throughout tes 0 - 9.0 s.u. throughout tes eference tests within bon dioxide atmost estrum maintained of prior to testing? (ex.) HARDNESS	t1°C or 25 ± 1° t? put test? n acceptable lin phere throughout test' filtration, aeration, V (All values repor	PC) nits? ut test? ? (4,300 ± 430 lux chem addition) VATER CHEMIST ted in mg/L, except plant and the mg/L, except plant and th	RY I and Conduc	✓ Yes ✓ Yes ✓ Yes ✓ Yes ✓ Yes ✓ Yes ✓ DISS	No N	✓ Yes ✓ Hes ✓ Yes	No No No No No No No Conductivity (µS)			
Dissolved o pH maintain Concurrent Tests condu Light intens Were samp C SAMPLE TYPE	xygen ≥ 4.0 ned within 6.0 or monthly ructed in a ca ity for Selena les modified OMMENTS: SAMPLE NO. 1	mg/l throughout tes 0 - 9.0 s.u. throughout tes 0 - 9.0 s.u. throughout tes eference tests within bon dioxide atmost estrum maintained of prior to testing? (ex.) HARDNESS	t1°C or 25 ± 1° t? put test? n acceptable lin phere throughout test' filtration, aeration, V (All values repor	PC) nits? ut test? ? (4,300 ± 430 lux chem addition) VATER CHEMIST ted in mg/L, except plant and the mg/L, except plant and th	RY I and Conduc	✓ Yes ✓ Yes ✓ Yes ✓ Yes ✓ Yes ✓ Yes ✓ DISS	No N	✓ Yes ✓ Hes ✓ Yes	No No No No No No No Conductivity (µS)			
Dissolved o pH maintain Concurrent Tests condu Light intens Were samp C SAMPLE TYPE SITES	xygen ≥ 4.0 ned within 6.0 or monthly ructed in a callity for Selena les modified OMMENTS: SAMPLE NO. 1 2	mg/l throughout tes 0 - 9.0 s.u. throughout tes 0 - 9.0 s.	t? put test? n acceptable lin phere througho throughout test filtration, aeration, V (All values report ALKALINI 120 120	nits? ut test? ? (4,300 ± 430 lux chem addition) VATER CHEMIST ted in mg/L, except pl- ITY TOTAL A <0. <0.	PRY I and Conduct MMONIA 015 015	✓ Yes ✓ Yes ✓ Yes ✓ Yes ✓ Yes ✓ Yes ✓ DISS	No N	✓ Yes ✓ Hes ✓ Yes ✓ Ses	No No No No No No Conductivity (µS) 257 273			
Dissolved o pH maintain Concurrent Tests condu Light intens Were samp C SAMPLE TYPE SITES LAB	xygen ≥ 4.0 ned within 6.0 or monthly respectively for Selenates modified OMMENTS: SAMPLE NO. 1 2 MHW	mg/l throughout tes 0 - 9.0 s.u. throughout tes 0 - 9.0 s.	t? put test? n acceptable lin phere througho throughout test filtration, aeration, V (All values report ALKALINI 120 120 65	nits? ut test? ? (4,300 ± 430 lux chem addition) VATER CHEMIST ted in mg/L, except pl- ITY TOTAL A <0. <0.	RY I and Conduct MMONIA 015 015	✓ Yes ✓ Yes ✓ Yes ✓ Yes ✓ Yes ✓ Yes ✓ DISS	No N	y Yes After Warming 8.48 8.61	No			
Dissolved o pH maintain Concurrent Tests condu Light intens Were samp C SAMPLE TYPE SITES	xygen ≥ 4.0 ned within 6.0 or monthly ructed in a callity for Selena les modified OMMENTS: SAMPLE NO. 1 2	mg/l throughout tes 0 - 9.0 s.u. throughout tes 0 - 9.0 s.	t? put test? n acceptable lin phere througho throughout test filtration, aeration, V (All values report ALKALINI 120 120	nits? ut test? ? (4,300 ± 430 lux chem addition) VATER CHEMIST ted in mg/L, except pl- ITY TOTAL A <0. <0.	PRY I and Conduct MMONIA 015 015	✓ Yes ✓ Yes ✓ Yes ✓ Yes ✓ Yes ✓ Yes ✓ DISS	No N	✓ Yes ✓ Hes ✓ Yes ✓ Ses	No No No No No No Conductivity (µS) 257 273			
Dissolved o pH maintain Concurrent Tests condu Light intens Were samp C SAMPLE TYPE SITES LAB WATER	xygen ≥ 4.0 ned within 6.0 or monthly ructed in a ca ity for Selena les modified OMMENTS: SAMPLE NO. 1 2 MHW DC	mg/l throughout tes 0 - 9.0 s.u. throughout tes 0 - 9.0 s.u. throughout tes ofference tests within the structure of the struc	t? put test? n acceptable lin phere throughout test filtration, aeration, V (All values repor ALKALINI 120 120 65 280	PC) nits? ut test? ? (4,300 ± 430 lux chem addition) VATER CHEMIST ted in mg/L, except plant	PRY I and Conduct MMONIA 015 015	✓ Yes ✓ Yes ✓ Yes ✓ Yes ✓ Yes ✓ Yes ✓ Your ✓ Yes	No N	yes	No			
Dissolved o pH maintain Concurrent Tests condu Light intens Were samp C SAMPLE TYPE SITES LAB WATER	xygen ≥ 4.0 ned within 6.6 or monthly ructed in a ca ity for Selena les modified OMMENTS: SAMPLE NO. 1 2 MHW DC OMMENTS:	mg/l throughout tes 0 - 9.0 s.u. throughout tes 0 - 9.0 s.	to the state of th	PC) nits? ut test? ? (4,300 ± 430 lux chem addition) VATER CHEMIST ted in mg/L, except plant	PRY I and Conduct MMONIA 015 015	✓ Yes ✓ riodaphnia	No N	yes	No			
Dissolved o pH maintain Concurrent Tests condu Light intens Were samp C SAMPLE TYPE SITES LAB WATER	xygen ≥ 4.0 ned within 6.0 or monthly ructed in a ca ity for Selena les modified OMMENTS: SAMPLE NO. 1 2 MHW DC OMMENTS:	mg/l throughout tes 0 - 9.0 s.u. throughout tes 0 - 9.0 s.	to treat to the treat trea	PC) nits? ut test? ? (4,300 ± 430 lux chem addition) VATER CHEMIST ted in mg/L, except plant	PRY I and Conduct MMONIA 015 015 IA IA IA Ir for the Ce	✓ Yes ✓ riodaphnia	No N	yes	No			
Dissolved o pH maintain Concurrent Tests condu Light intens Were samp C SAMPLE TYPE SITES LAB WATER	xygen ≥ 4.0 ned within 6.0 or monthly ructed in a ca ity for Selena les modified OMMENTS: SAMPLE NO. 1 2 MHW DC OMMENTS:	mg/l throughout tes 0 - 9.0 s.u. throughout tes 0 - 9.0 s.	to treat to the treat trea	PC) nits? ut test? ? (4,300 ± 430 lux chem addition) VATER CHEMIST ted in mg/L, except plant	PRY I and Conduct MMONIA 015 015 IA IA IA Ir for the Ce	✓ Yes ✓ riodaphnia	No N	yes	No			

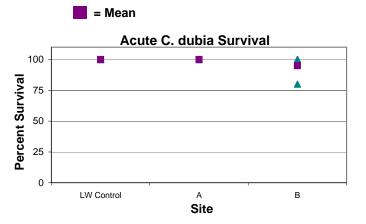
LADV	TATED OC	ACUTE TEST (I LIVI OI.	'IAILYIAO'T			
	WATER CO		4					
Fathead Minno		Ceriodaphnia dubia	_					
Survival > 90%		Survival > 90%						
✓ Yes N COMMENTS:	0	✓ Yes No	<u> </u>					
COMMENTS.								
<u> </u>		ACI	JTE TEST	DATA				
2550150	017		1	cent Surviva	al By Replic	cate	Mean Percent	Statistical
SPECIES	511	TE DESCRIPTION	1	1 2		4	Survival	Significance*
	LC	LW Control	100	100	100	90	97.5	Α
Fathead Minnow	1	А	100	90	90	100	95.0	Α
	2	В	100	100	100	100	100.0	Α
Age of Organism:								
4 Days								
[
		<u></u>						
	Please descrit	I be any unusual behavior and/or a	appearance of o	rganisms.(see	Part 6.1.2 of th	he Methods Ma	anual for ex.)	
		I be any unusual behavior and/or a ith the same letter are not stati:	• •			he Methods Ma	anual for ex.)	
		-	• •			he Methods Ma	anual for ex.)	
		-	• •			he Methods Ma	anual for ex.)	
		-	• •			ne Methods Ma	anual for ex.)	
COMMENTS:	* Samples wi	ith the same letter are not stati:	stically differer	nt from each o	other.		Mean	
	* Samples wi	-	stically differer	nt from each o	al By Replic	cate	Mean Percent	Statistical
COMMENTS:	* Samples wi	ith the same letter are not stati	Per	rcent Surviva	al By Replic	cate 4	Mean Percent Survival	Significance*
COMMENTS:	* Samples wi	TE DESCRIPTION	Per 1 100	cent Surviva	al By Replic	cate 4 100	Mean Percent Survival 100.0	Significance*
COMMENTS:	* Samples wi	TE DESCRIPTION LW Control A	Per 1 100 100	cent Surviva	al By Replic 3 100 100	2ate 4 100 100	Mean Percent Survival 100.0 100.0	Significance* A A
SPECIES Ceriodaphnia dubia	* Samples wi	TE DESCRIPTION	Per 1 100	cent Surviva	al By Replic	cate 4 100	Mean Percent Survival 100.0	Significance*
SPECIES Ceriodaphnia dubia Age of Organism:	* Samples wi	TE DESCRIPTION LW Control A	Per 1 100 100	cent Surviva	al By Replic 3 100 100	2ate 4 100 100	Mean Percent Survival 100.0 100.0	Significance* A A
SPECIES Ceriodaphnia dubia	* Samples wi	TE DESCRIPTION LW Control A	Per 1 100 100	cent Surviva	al By Replic 3 100 100	2ate 4 100 100	Mean Percent Survival 100.0 100.0	Significance* A A
SPECIES Ceriodaphnia dubia Age of Organism:	* Samples wi	TE DESCRIPTION LW Control A	Per 1 100 100	cent Surviva	al By Replic 3 100 100	2ate 4 100 100	Mean Percent Survival 100.0 100.0	Significance* A A
SPECIES Ceriodaphnia dubia Age of Organism: < 24 Hours Old	* Samples wi	TE DESCRIPTION LW Control A B	Per 1 100 100 100 100	cent Surviva 2 100 100 100	al By Replic 3 100 100 80	tate 4 100 100 100	Mean Percent Survival 100.0 100.0 95.0	Significance* A A
SPECIES Ceriodaphnia dubia Age of Organism: < 24 Hours Old	* Samples wi	TE DESCRIPTION LW Control A B be any unusual behavior and/or a	Per 1 100 100 100 appearance of or	cent Surviva 100 100 100 100 rganisms.(see	3 100 100 80	tate 4 100 100 100	Mean Percent Survival 100.0 100.0 95.0	Significance* A A
SPECIES Ceriodaphnia dubia Age of Organism: < 24 Hours Old	* Samples wi	TE DESCRIPTION LW Control A B	Per 1 100 100 100 appearance of or	cent Surviva 100 100 100 100 rganisms.(see	3 100 100 80	tate 4 100 100 100	Mean Percent Survival 100.0 100.0 95.0	Significance* A A
SPECIES Ceriodaphnia dubia Age of Organism: < 24 Hours Old	* Samples wi	TE DESCRIPTION LW Control A B be any unusual behavior and/or a	Per 1 100 100 100 appearance of or	cent Surviva 100 100 100 100 rganisms.(see	3 100 100 80	tate 4 100 100 100	Mean Percent Survival 100.0 100.0 95.0	Significance* A A

▲ = Individual Data

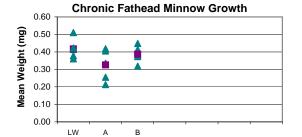


Project Name : Silver Lake ambient sites

Report #: FV000150-151 Acute Test Date: 08/10/2010



				CI	IROI	NIC -	TES1	CON	TRC	L P	ERF	ORM	ANCE			
	LAB W	ATER	CO					00.1					71102			
Fathead	d Minnow	· · - · ·				hnia	dubia	7								
Surviva	al > 80%				Surviv											
✓ Yes	No				Yes	No										
				> 15	neor	nates/female										
> 0.25	mg/fish			_	_	No										
✓ Yes	No			Repro	ducti		/ < 40	%								
			Yes No Reproduction %CV= #DIV													
Survival Wei	ght CV < 40%	6 F	Repr					/0!								
	No			> 80% 3rd brood												
Survival Weight		L														
% CV =	14				< 20%		es Io									
	OMMENTS:															
	OMMEN 15.															
							CHR	ONIC	TES	T D	ATA					
								MEAI	N DR	Y BIO	OMAS	S PE	R REPLIC	ATE PAIR	MEAN	
SPECIES	SITE D	DESC	RIPT	TION			AN % VIVAL					(mg)			BIOMASS	Statistical
						SOIX	VIVAL	1	2	2	3	}	4	5	(mg)	Significance*
	LC		LW C	Control			00	0.510	0.4	13	0.3	78	0.360	0.423	0.417	Α
					LW Sı			0.510	0.4		0.3	78	0.360	0.423		
Fathead	1			A			5	0.213	0.2		0.4		0.335	0.405	0.325	Α
Minnow Growth	2			В		ç	5	0.413	0.373		0.448		0.383	0.318	0.387	Α
& Survival Test																
ļ																
		Disease										/	D==+ 0.4.0.=+	: 41 A A - 41 1- A	1	
					-						•	•		the Methods N	vianuai for ex.)	
C	OMMENTS:	* Sai	mple	es wit	h the	same	e lette	er are no	ot sta	itisti	cally o	differ	ent from e	ach other.		
		1		NEC	NIA TI	= DD/	ארוכ	TION B	V DE	DLIC	\ATE					Statistical
SPECIES	SITE	-	1	2	3	4	5	6	7	8	9	10	MEAN NEONATES	% ADULT	SURVIVAL	Significance*
	LC		-		3	4	5	0	-	0	Э	10	#DIV/0!			Significance
	1												#DIV/0!			
C. dubia	2												#DIV/0!			
Reproduction &													#DIV/0:			
Survival Test																
ľ																
ľ																
					Male	e Proc	luctio	n <u><</u> 20%	Over	All T	reatm	ents?	Yes	No		
		Please	e desc	ribe an	y unus	ual bel	avior a	nd/or app	earan	ce of o	rganisn	ns.(see	Part 6.1.2 of	the Methods N	Manual for ex.)	
C	OMMENTS:	C. du	ıbia	chror	nic tes	st wa	s inco	nclusi	e du	e to	poor	perfo	rmance of	f the organ	isms in con	trol lab
		wate	r. Th	ne po	or pe	rform	ance	is a res	ult c	f pro	blem	s we	were expe	riencing w	ith our C. d	ubia culture
					his te											



Site

= Individual Data

Chronic C. dubia Reproduction

Other State of the Control State of the C

Site

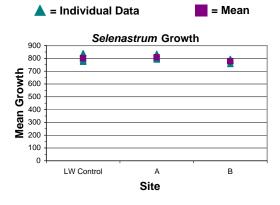
= Mean

Project Name : Silver Lake ambient sites Report # : FV000150-151

Chronic Test Date: 08/10/2010

Control

				CHR	ONIC TE	ST C	ONTRO	L PE	RFORM	ANC	E			
LAB	WAT	ER CONTROLS												
	Sele	enastrum												
[<u>></u> 1x′ ✓ Yes	10 ⁶ cells/ml												
[C\ ✓ Yes	/ <u><</u> 20% □ No												
%	CV =	4												
			(GRO	WTH ME	ASU	REMEN	T PE	R REPL	ICAT	E			
SPECIES	SITE	SITE DESCRIPTION Blank		Initial	1 Adjusted	Initial	2 Adjusted	Initial	3 Adjusted	Initial	4 Adjusted	MEAN GROWTH	%CV	Statistical Significance*
	LC	LW Control	0	801	801	839	839	786	786	774	774	800	4	Α
	1	А	0	804	804	800	800	793	793	834	834	808	2	Α
Selenastrum capricornutum GROWTH TEST	2	В	0	794	794	780	780	757	757	782	782	778	2	A
	•	Test T	уре:		flask 🗸 m	icroplate	e End	point:	count	sp	ec. 🗸 fluor			•
		COMMENTS:			be any unusu th the same		-					anual for ex	s.)	



Project Name : Silver Lake ambient sites

Report # : FV000150-151 Chronic Test Date : 08/10/2010 I certify under penalty of law that this document and all attachments were prepared under my direction or supervision in accordance with a system designed to assure that qualified personnel properly gather and evaluate the information submitted. Based on my inquiry of the person or persons who manage the system or those persons directly responsible for gathering the information, the information submitted is, to the best of my knowledge and belief, true, accurate, and complete. I am aware that there are significant penalties for submitting false information, including the possibility of fine and imprisonment for knowing violations. I also certify that these results relate only to these samples.

LAB REPRESENTATIVE:	Amy Mager			SIG	SIGNATURE:				
DATE:	9/15/2010								
PHONE:	(608) 224-6230	WD	NR LAB (CERT #:	11313379	90			
LAB ADDRESS:	Wisconsin State	Laborat	ory of Hyg	iene, 260	1 Agricult	ure Drive, I	Madison, WI 53718		
REVIEWED BY:	Steve Geis			DATE:	09/21/201	10			
PERMITTEE				SIGI	NATURE:				
PHONE:				DATE:					

Send <u>all pages</u> of this form (plus any attachments or additional information which you believe to be relevant to the test) to: Biomonitoring Coordinator, Bureau of Watershed Management, Department of Natural Resources, 101 South Webster St., P.O. Box 7921, Madison, WI 53707-7921.

Copies of the State of Wisconsin Aquatic Life Toxicity Testing Methods Manual (Methods Manual) and the WET Guidance Document can be obtained from the WDNR Biomonitoring Coordinator at the address given above or at: http://dnr.wi.gov/org/water/wm/ww/biomon/

•	TO BE COMPLETED BY THE WISCONSIN DEPART	MENT OF NATURAL RESOURCES
Results Entered In	to Database? Yes No	
COMMENTS:		
REVIEWED BY:	Kari Fleming	DATE: September 23, 2010
CC.	-	DATE: September 23, 2010
CC.		DATE: September 23, 2010

Project Name : Silver Lake ambient sites

Report #: FV000150-151 Test Date: 08/10/2010